REPORT

The Role of Social Capital in Strengthening Disaster Resilience in Thailand

October 2014

Prepared for the Southeast Asia Regional Delegation (SEARD), International Federation of Red Cross and Red Crescent Societies (IFRC); and the Thailand Red Cross Society (TRCS)

Contents

	gements	
	ns and Acronyms	
	Summary	
Introduction	1	
Section 1		
1.1 L	iterature Review	8
1.2 F	ieldwork	
1.2.1	Community Selection	g
1.2.2.	Branch orientation and training	
1.2.3.	Community participatory workshop	
1.2.4.	Survey	
1.2.5.	Branch debriefing and staff discussion	
	Constraints and limitations	
Section 2	Literature review	
	ntroduction	
	Vhat is social capital?	
	ypes of social capital	
2.3.1	Role of social capital in community resilience	
2.3.1	Negative social capital	
	Negative social capital	
	leasuring social capital	
	Conclusion	
Section 3	Findings – field work	
	Community participatory workshops	
3.1.1	Brief profile of communities	
3.1.2	Internal and External Resources and Relationships	
3.1.3	Shocks and stresses	
3.1.4	Factors contributing to resilient community	
3.1.5	List and rank of resilience factors	
3.1.6	Workshop summary	
3.2 S	urvey	
3.2.1	Study population	
3.2.2	Cognitive social capital scoring indices	24
3.2.3	Sense of community	25
3.2.4	Trust	26
3.2.5	Community networks	27
3.2.6	Support	
3.2.7	Survey summary	
Section 4	Conclusion	
	educing social exclusion through addressing participation between social capital groups	
	nvestments in leadership to strengthen linking and/or inclusive social capital	
	cole of RCRC to create enabling environments in involving social capital groups	
	Diversify options in monitoring, defining and measuring impact of social capital	
Annex 1	Terms of Reference (TOR)	
Annex 2	Documents and Literature	
Annex 3	Mapping of Social Capital	
Annex 4	People Met	
Annex 5	Questionnaire	
Annex 6	Case Study on Urban Community – Sa Kaeo	
Annex 7	Case Study on Rural Community – Chachoengsao	
Annex 8	Case study on CBDRR Community – Ubon Ratchathani	
Annex 9	How Social Capital Indices were calculated	65

Abbreviations and Acronyms

CBDRR Community Based Disaster Risk Reduction

CBO Community Based Organisation

DRR Disaster Risk Reduction

IFRC International Federation of Red Cross and Red Crescent Societies

NGO Non-Governmental Organisation

RCRC Red Cross-Red Crescent

SAO Sub-district Administration Organization

SWOT Strengths Weaknesses Opportunities Threats

TRCS Thailand Red Cross Society

UNDP United Nations Development Programme

VCA Vulnerability Capacity Assessment

Executive Summary

Thailand is no stranger to the devastating consequences of natural disasters. Over the last decade, its vulnerability to large-scale flooding has been steadily increasing as volumes of water from monsoon rains are becoming less predictable – due to climate change, urbanisation and issues around land use practices. The unprecedented scale of the 2011 flooding prompted national and international attention, including IFRC and TRCS's commitments to invest more in building Thailand's capacity in disaster risk reduction (DRR), from the national to the community level.

This study aims contribute the existing evidence base on how social capital can be harnessed to strengthen DRR in Thailand. While, social capital is generally recognised as an important means to building community resilience, there is still little knowledge about how it can be best utilised towards DRR efforts.

To this end, we conducted an extensive literature review coupled with field work comprised of community participatory workshops and surveys. Our findings illustrate that throughout all three study communities, social capital is evident in the very fabric of Thai society, and is an important catalyst for collective action and community resilience. As such, investments in social capital can have significant spillover effects.

However, despite reportedly high levels of social harmony and personal attachment to the community, social trust remains comparatively lower. This has important implications for Thailand's economic and social development; as low levels of trust and associated structural inequalities leads to wasted productive potential in the long-run. Attention to equity and inclusiveness is critical for sustained growth and eventual graduation from low-income status and lower poverty.¹

Specific findings include:

Characteristics of social capital in Thailand

- § Thailand is a society dominated by strong familial ties including caring for women, youth, the disabled and the elderly.
- § People are more likely to spend time with their immediate social networks of family, friends and close friends. In this there are almost no differences across communities.
- § Social trust is a concern, specifically towards authority figures, including the police and the court system.
- § There is a significant level of social tension between the rich and poor; as well as those with different political beliefs.

Social networks and exclusion

§ Those that have weaker social networks have fewer people to rely on for help, and are more isolated.

¹ World Bank (2006). World Development Report: Equity and Development.

§ Those more likely to suffer from social isolation include minorities, including migrants and marginalised populations (ranging from the uneducated to drug users).

Social networks and inclusion

- § Network membership is high (0.71-1.00); but fewer (0.44-0.65) describe themselves as active members.
- § Composition of networks is somewhat diverse in nature, although not always inclusive (0.63-0.81). There is a high reliance on homogeneous networks.
- § Significant levels of 'civic engagement' contribute towards the betterment of the community without direct benefits to self and family (0.73-0.82).

Social networks and trust

- § Social networks are characterised by low trust (particularly towards authorities) despite communities publicly stating otherwise as well as their heavy reliance on them for post-disaster recovery support.
- § The lack of generalised trust and of linking social capital is a shared problem across the communities.

Measurement of social capital

- § Due to differences in the conceptualisation of social capital, there is currently a wide range of tools to measure social capital and its impact.
- § Social capital is a product of the history of politics, constitutions and ideologies.

In light of the main findings, our key recommendations are:

- § Reducing social exclusion through addressing participation between social capital groups
- § Investing in the role of leaders in programming efforts on integration so as to reduce social exclusion. That culture is important, and a leadership role is to be sensitized and see where is the social capital, what it can be, and close the gap between the positive and negative social capital.
- § Leveraging on role of RCRC in the community to build an enabling environment to mainstream social capital through involvement in community risk assessments and participatory planning.
- § Ensure that social capital analyses have a significant qualitative component, as it is inherently contextual and subjective. Quantitative analyses alone make it difficult to make cross-context comparisons, even within the same country.

An important caveat to this discussion is that while social capital is an important catalyst for resilience, it alone not sufficient for disaster risk reduction. While social networks, mutual support, trust, sense of community – all elements of social capital – must be strengthened; other factors also play an important role. These include appropriate legal and institutional infrastructures to ensure sustainability.

Introduction

Thailand is no stranger to the devastating consequences of natural disasters. In 2004, the Indian Ocean tsunami claimed the lives of over 5,000 people in the country, and the economic damages and losses in the region was estimated at US\$2.5 billion.² In 2011, severe floods devastated significant areas of the country, killing 815 people and affecting 13.6 million more. Total damages were estimated by economists to be in the region of US\$9.7 billion.3

Thailand's vulnerability to natural disasters led the Thai government to proactively engage in preparedness and mitigation practices. The Department for Disaster Prevention and Mitigation was established in 2002 with a mandate to coordinate disaster management. In 2007, the Disaster Prevention and Mitigation Act was passed, followed by the formulation of the National Disaster Prevention and Mitigation Plan 2010 – 2014.4

In addition, the IFRC and TRCS made further commitments to support Thailand's efforts in their Disaster Risk Reduction (DRR) capacity so as to mitigate the potential impact of future events. The challenge, now, is how to dissect the factors that influence the DRR and understand how they can be best harnessed. Critical to this discussion is social capital and its power to bind members of society together in times of hardship - whether through familial ties, local neighborhood relations or formal associations.

This report has been prepared with CBDRR practitioners and community leaders in mind. It sets out to articulate the contours of social capital and their implications for the country's state of disaster resilience. The study also aims to build the capacity of the TRCS's technical team in understanding and promoting the concept of social ties and networks throughout its work to contribute towards the wider efforts in improving CBDRR work in this region. It draws inspiration from the 2012 IFRC study⁵ to assess what role social capital plays in community resilience, and by extension, its CBDRR programme. Key findings from the study were as follows:

- Ş Social capital is undoubtedly one of the key driving forces behind community resilience.
- While social capital has always played an implicit role in the RCRC's community-based work, the concept remains on "unacknowledged sidelines".

https://www.gfdrr.org/damageandlosses http://hdff.org/wp-content/uploads/2011/11/HDFF-Thailand-Flood-2011-Special-04-Nov-2011.pdf Thailand National progress report on the implementation of the Hyogo

Framework for Action (2009-2011): https://www.preventionweb.net/files/18764 tha NationalHFAprogress 2009-11.pdf
Bolte, P. and Eucker, D. (2012). Of norm, networks, and trust. The role of social capital in reinforcing community resilience.

- Better field guidelines are needed to complement the existing VCA toolkit in order to assess the § structural⁶ aspects of social capital.
- The baseline survey tool (part of the VCA toolkit) does not capture cognitive⁷ social capital. §
- VCA toolkits should be simplified to be field-friendly. As they stand, they comprise of fourteen tools. §

Table 1: Analysis summary of 2012 study on ability of VCA tools in capturing social capital

		Structural SG	Cognitive SC	
RRS1	Review of secondary resources	*	*	information usually limited to quantitative data (e.g. population figures, economic data). In many contexts unreliable data
RRS 2	Baseline survey	+	*	Guidance for baseline survey not specific enough; some infor- mation regarding local organizations' capacity can be unearthed
RRS 3	Semi-structured interview	***	**	
RR8 4	Focus group discussion	**	**	
RRS 5	Direct observation	**	**	
RRS 6	Mapping	•	*	While these tools can principally be used to reveal information
RRS 7	Transect walk	*	+	related to social capital, there is no guidance towards unearthing such information
RRS 8	Seasonal calendar	**	**	
RRS 9	Historical profile	*		
RRS 10	Household/heighbourhood vulnerability assessment	*	+	
RRS 11	Livelihood and coping strategy analysis	***	**	Tool describes how to gather information on social assets
RRS 12	Institutional and social network analysis	***	+	
RR8 13	Assessing the capacity of people's organisations	***	12	These tools are well-suited to unearth structural social capital
RRS 14	Venn diagramme	111		
Legend	Does not reveal sock Has low potential to Has moderate potential Has moderate potential	eveal social capit	al-related informa	

This study was carried out in two stages: First, an extensive literature review looked at the role of social capital in community resilience. Second, based on this review, a participatory approach was adapted for the field study. Discussions on the findings are structured around four questions which were set out in the TOR:

a) How might social capital positively or negatively impact the desired project/programme outcomes?

⁶ Structural social capital is people's connectedness or networks (what people do/behavioural/can be objectively measured) and is measured by activity in informal and formal groups in the community.

⁷ Cognitive social capital is how people feel (subjectively) about trust, reciprocity and sense of belonging in their community.

- b) How can elements of social capital be incorporated to improve RCRC community-based programming and contribute to a positive change in strengthening resilience in both remote and urban settings?
- c) How can one use existing TRCS approaches/ tools and materials to best capture the key elements of social capital in community risk assessments and participatory planning?⁸
- d) What are some options for monitoring impact of social capital during programme implementation? And what are the guidelines for defining appropriate baseline information and indicators to measure the influence of enhanced and sustainable social capital?

This report is structured in four sections. In Section 1, we begin with a discussion of the methodology, followed by literature review of social capital both as a concept and as a practice in Section 2. We then present evidence on how social capital translates on the ground in the Thailand context in Section 3 with examples from the three selected communities, based on the findings from community participatory workshops and surveys. Finally, in Section 4, we address each of the questions outlined in the TOR and list several strategic and practical recommendations.

Section 1 Methodology

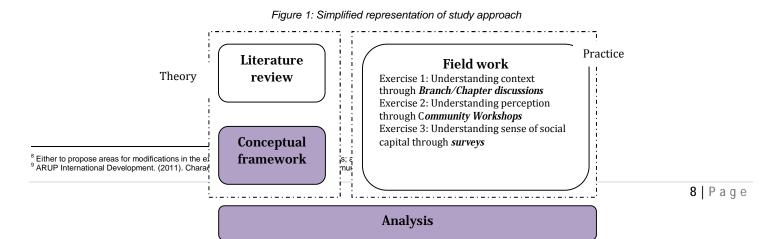
This study draws upon the methodologies from the 2012 IFRC study design on social capital, and the 2011 IFRC study on characteristics of disaster resilience community.⁹ It comprised of both primary and secondary data which is based on literature review and field work (Figure 1).

1.1 Literature Review

Building on the extensive literature review on conceptual definitions of social capital and community resilience which established in the 2012 Social Capital Study report, our literature review focused on the practical aspects of social capital, including the measurement of social capital with examples on positive and negative social capital in action. The review was conducted by collecting and reviewing the views of a wide range of academics and practitioners in this field of study. Refer Annex 2 for Documents and Literature reviewed and Annex 3 for the Mapping Matrix of Social Capital Impact.

1.2 Fieldwork

The fieldwork was comprised of a community participatory workshop and a survey administered to selected individuals in each of the three communities. The aim was to understand the role of social capital in community resilience as perceived by community and by local stakeholders.



1.2.1 Community Selection

The communities for the study were purposively selected by the TRCS to represent communities in Thailand which are categorised as urban, rural and urban/CBDRR activities which were Sa Kaeo, Chachoengsao, and Ubon Ratchathani respectively (See Table 2). The communities were selected based on the recommendation of TRCS' DRR team.

Table 2: Communities visited during field work

Visited on	8-10 Sep	23 Sep	29 Sep – 1 Oct
	Urban/Good relationship		
	with Sub-district		
	Administration Organization	Rural/Good relationship	
Criteria for being selected	(SAO)	with SAO	Urban/CBDRR site
Province	Sa Kaeo/Urban	Chacheongsao	Ubonratchathani
Provincial population size	545,596	679,370	1,816,057
Land area	2,778 sqm	2,066 sqm	6,221 sqm
	9 districts/59	11 districts/93	25 districts/219
Administrative divisions	subdistricts/619 villages	subdistricts/859 villages	subdistricts/2469 villages
	Thailand/Cambodia border.	Fertile agricultural area	Thailand/Laos border.
	Massive influx of goods and	fed by the Bang Pakong	Plateaus and mountain
	people	River. Mango is the most	ranges with the Mun River
		popular fruit	running through the
Characteristics			middle.
District	Aranyaprathet	Ratchasan	Warinchamrab
Sub-district	Ta lang nai	Maungmai	Kamnamsab
Community name	Baan Thatasi	Baan Bangputsa	Baan Chang Mor
Location of community	16km and 86 km from	46 km from Muang district	100km from border
	Wangnamyen and		
	Aranyaprathet districts		
	respectively and 25 km from		
	Saekae province		
Population	830	265	610
Number of household	180	67	135
Main livelihood	Agriculture	Rice farming	Sculpture stove (charcoal)
Average income	50,000-60,000THB/ annum	55,000-60,000THB/	50,000THB/annum
		annum	

1.2.2. Branch orientation and training

Each field work started off by meeting respective RCRC staff and volunteers in the study sites. The meetings were meant to introduce the purpose of the study, the concepts of social capital and community resilience, as well as to orientate the staff and volunteers on workshop and survey tools. Time was also allocated to discuss the exercises and adapt them to each local context. Refer Annex 4 for People Met.

1.2.3. Community participatory workshop

The community participatory workshop was designed to assess the disaster/shocks/stresses that communities faced in the past 5 years as well as their perceived structural social capital as a community. A total of 3 group exercises were conducted with 3 different community groups. Refer Annex 5 for Workshop Guidelines.

The aim was to involve about 20-30 participants who were representative of the diversity of gender, age and roles in the community. These criteria were communicated from the RCRC branch to the village leaders; village leaders were then responsible for identifying participants. However, selection of individuals tended to focus on those with either an interest in attending the event, a role in CBDRR programmes, or those with time available. Consequently, the participants may not have been fully representative of the whole community.

1.2.4. Survey

Initially, the sample size per community was set at 30. However due to organizational issues, the sample size ranged between 15, 30 and 40 households for Chachoengsao, Sa Kaeo and Ubon Ratchathani, respectively.

The process of household selection was also tricky. It was a mix of convenience and purposive sampling techniques due to the fact that without the introduction from the community committee members, households were not particularly receptive to the survey

The survey instrument was a structured 38-item questionnaire assessing the nature of social ties, the level and type of reciprocal relations, different forms of social trust, and perceptions of social tension, forms of associational membership, collective actions and support. Refer Annex 6 for Questionnaire. All data was disaggregated by types of community.

1.2.5. Branch debriefing and staff discussion

Finally, the study team also striven to provide an illustration of social capital through the lens of the local branch staff and volunteers by facilitating de-briefing and discussion session at the conclusion of each field visit. These sessions focused on contextualizing the diverse and equitable networks which were presented during the workshop and survey. The process was meant to elicit a stronger ownership to the final output.

1.3. Constraints and limitations

We emphasize here that the fieldwork was designed to be flexible in order to accommodate changes due to urgent community activities and travel delays. Suggestions and ideas from branch members were taken into consideration with minimum effect on the essence of the social capital to be inferred and understood.

The main constraint was in the selection of survey interviewees. Although in Sa Kaeo, the village head allowed the team to randomly select the households for the survey, the other two communities had pre-selected the survey interviewees. Additionally, the facilitation level of the different branch members also varied between the communities. In order to control the aforementioned biases, informal discussions were conducted with the facilitators for debriefing to ensure that findings remain relevant.

This study was neither intended to be ethnography of the Thai social capital; nor is it representative of the entire Thai communities. Rather, the research is intended to provide a foundation for TRCS to strengthen its understanding and entry points of investment on integrating the concept of social capital for future DRR work.




Figure 2: Summary representation the exercises conducted during Community Participatory Workshop

Exercise 1: Understanding the context

This exercise focused on:

- · History of the community
- Identification and prioritisation of their shocks & stresses (top three)
- Clarification of the community structure and its external networks.

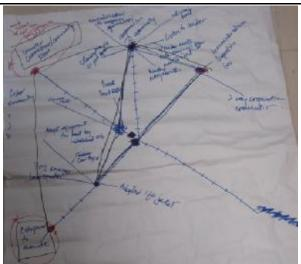
Similar to VCA exercises: Historical profile/historical visualization, Brainstorming and Institutional and social network analysis.



Exercise 2: What makes your community "resilient"?

Taking the top three shocks and stresses identified in exercise one, this activity asked the community what helps them to prevent or prepare for a shock or stress; cope with it whilst it is happening and recover afterwards.

Similar to VCA exercise: Household vulnerability assessment



Exercise 3: List and rank resilience factors?

This exercise took the top five factors identified in exercise two that related to a specific shock or stress and asked how they are ranked in their own community based on these resilience factors.

Similar to VCA exercise: Ranking

Each group made a presentation, followed by a Q&A session so that all participants could comment and add to the other groups' work.

Section 2 Literature review

2.1 Introduction

People have always been collectively devising and innovating a variety of institutional and community responses to cope with, recover from, and prevent future impacts. It is only recently that more efforts are being invested to examine a community's resilience in the disaster recovery process. As a result, resilience is being increasingly incorporated into planning and social protection policy.

This paper conceptualises resilience to include an approach that engages with a range of shocks (high intensity and short time span) and stresses (high intensity and slow onset), as well as the extensive risk presented by a range of more low-level and 'everyday' hazards. While for reasons of brevity we often simply

¹⁰ Hanna, K. S., Dale, A., & Ling, C. (2009). Social capital and quality of place: Reflections on growth and change in a small town. Local Environment, 14(1), 31–44. ¹¹ Bernier, Q. & Meinzen-Dick, R. (2014). Resilience and Social Capital.

refer to 'disasters', this should be seen as inclusive of other types of risk. The IFRC recognises resilience as 'the ability of individuals, communities, organisations or countries exposed to disasters, crises and underlying vulnerabilities to anticipate, reduce the impact of, cope with and recover from the effects of adversity without compromising their long-term prospects'.¹²

In this section, we will explore how social capital contributes to community resilience. We will discuss how knowledge about social capital could provide a new lens through which disaster recovery process can be approached, how it can be measured, and how it can be best strengthened and utilized to build resilience.

2.2 What is social capital?

The central premise of social capital is that social networks have value. Social capital refers to the collective value of all "social networks", that is "who people know" and the inclinations that arise from these networks to do things for each other. This study generally adopts Robert Putnam's description as the starting point:

"Social capital points toward features of social organization, such as networks, norms, and social trust that facilitate coordination and cooperation for mutual benefit", characterized by community networks, civic engagement, local civic identity, reciprocity and norms of cooperation and trust."¹⁴

These networks have value in two senses: they provide the framework for pursuing individual goals and the 'glue' that facilitates social cohesion. They promote trust within and of the social environment, enable the flow of information and set norms for behaviour that enhances social, economic and political interaction. These networks are on three levels: the micro-level of family and friends, the meso-level of the neighbourhood, workplace and local community and the macro-level of countries.

2.3 Types of social capital

Social capital can manifest itself in different forms. They can operate both horizontally and vertically across networks. And given inherent power dynamics in any society, social capital do not always amount to social good, in that they can produce division as much as foster cohesion.¹⁸ Thus, it is important to distinguish between different types of social capital (Figure 2). Usually, they are divided into three categories:

Bonding social capital¹⁹

- § Horizontal relationships connecting people on the basis of similarity;
- § Produced from kinship, relationships, close friends and neighbours, religious and ethnic groups;
- § Tends to be socially exclusive, reinforcing exclusive identities and maintaining homogeneity.

¹² IFRC (2012). The Road to Resilience: Bridging relief and development for a more sustainable future, pp 7.

Bettertogether.org is an initiative of the Saguaro Seminar on Civic Engagement in America at Harvard University's Kennedy School of Government: http://www.bettertogether.org/socialcapital.htm

Putnam, Robert D. (1995): Bowling Alone: Ameria's declining social capital. *Journal Of Democracy* 6: 65–78.

¹⁵ Field, J. 2003. Social Capital. Routledge, London, p.3.

Tolic, p.24.

Teuropean Commission Directorate-General for Employment, Social Affairs and Equal Opportunities. 2007. Social Cohesion, Trust and Participation: Social Capital, Social Policy and Social Cohesion in the European Union and Candidate Countries - 2007. Available on http://ec.europa.eu/employment-social/spsi/docs/social-situation/2007-mon-rep-soc-cap.pdf, p.8

Teled (2003), p.3.

¹⁹ ibid, p.32.

Bridging social capital

- Horizontal relationships connecting people from different backgrounds;
- Produced from weaker relationships such as acquaintanceships, loose friendships and working relations;
- § Tends to be more inclusive through tending more towards diversity and heterogeneity.

Linking social capital²⁰,²¹

- § Vertical relationships connecting people with dissimilar social standing and spanning power differentials;
- § Produced from relations with people in positions of power and/or authority, such as representatives of public and private institutions.

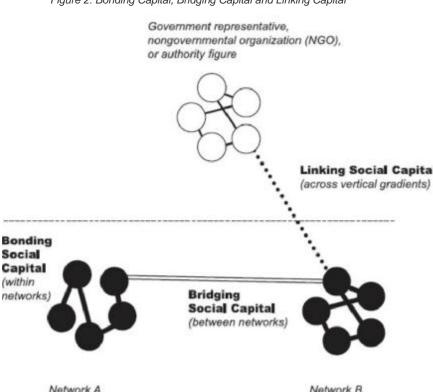


Figure 2: Bonding Capital, Bridging Capital and Linking Capital²²

2.3.1 Role of social capital in community resilience

The RCRC approach to social capital reflects its commitment to facilitating local decision-making and ownership, by relying on local skills of leadership and organisation.²³ This type of approach is empowering as it respects local communities' inherent potential to cope, adapt and manage the changing situations and conditions they find themselves in. ²⁴, ²⁵ It is also, ultimately, more effective.

²⁰http://adsri.anu.edu.au/sites/default/files/documents/disasters-project/paper-james.pdf
²¹Aldrich, David (2010): "Fixing Recovery: Social Capital in Post-Crisis Resilience." Journal of Homeland Security.

²²Does Social Capital Drive Disaster-resilience? http://revolution.net/2012/12/12/social-capital-disaster-resilience/
²³ The Pad Cross Pad Crosses to sustainable development Position programment. The Red Cross Red Crescent approach to sustainable development Position paper. (2011).

²⁴Glantz and Johnson, *Resilience and Development*, preface; Margaret Shih, "Positive Stigma: Examining Resilience and Empowerment in Overcoming Stigma," *Annals of the American Academy of Political and Social Science* 591, no. 1 (2004): 175–85; Baser and Morgan, "Capacity, Change and Performance"; Resilience Alliance, "Key Concepts: Resilience," http://www.resalliance.org/index.php/resilience.

25 UNDP, Empowering Lives, Building Resilience: Development Stories from Practice%20generic%20theme/RBEC_Empowering%20Lives%20Building%20Resilience.pdf

Vol. I, 2011, http://www.undp.org/content/dam/undp/library/Cross-

In the context of humanitarian response and social protection, the power of social capital has been seen in action in a number of situations:

- § The current Ebola crisis²⁶, ²⁷ in West Africa has highlighted the importance of mobilization using social media among the relevant networks is pertinent to curb the spread of disease.
- § In Indonesia, the social networks of new mothers were positively and significantly associated with their children's health – as measured by child weight-for-age.²⁸
- § In Vietnam, mothers of children with disabilities who possess an informal mode of social capital in the form of spending time with friends, and neighbors were shown to be more assertive and expressive, and expressed more confidence that they are able to make a difference in their children's lives.
- § In the Philippines, social capital, in the form of migration remittances, revealed to be an important mechanism for poor communities in coping with agro-climatic and health shocks.²⁹

In terms of disaster response, individuals with more social capital, who are those with "stronger ties to their communities", were highlighted by Aldrich to be able to facilitate post-disaster recovery, through the following processes: (1) Exercising their "voice", by making themselves heard in the planning process; (2) Mobilising collective action; as well as; (3) Providing mutual aid and informal insurance when standard service providers are unable to do so. These processes were apparently witnessed in the 1923 Tokyo earthquake, the 1995 Kobe earthquake, the 2004 Indian Ocean tsunami and the earthquake of 2011 in Tokohu, Japan.³⁰

2.3.2 Negative social capital

The presence of social capital, however, does not necessarily tell us anything about the degree to which it might be beneficial or detrimental.³¹ Culture influences how social capital is conceived and implemented, and thus it shapes the relationships amongst their members, which can be cohesive but also exclusive and divisive at times.³² Further, "positive" and "negative" social capital also differs depending on the context. For example:

- § An IFRC-commissioned study in Nepal highlighted that people from higher-income groups often possessed a "blind spot" toward sentiments that were felt by marginalized portions of society. 33
- § Organized religion that supports compassion and peace in one situation may easily become a hub of armed violence in another.34
- § Physical, social, economic and political factors also determine people's vulnerability and their capacity to resist, cope and recover from disasters- i.e. marginalized and often poor subgroups are more likely to live and work in areas frequently exposed to hazards.35

²⁶World Health Organization (2014) http://www.who.int/features/2014/social-mobilisation/en/

²⁷HealthMap uses social media to help track Ebola: http://www.usatoday.com/media/cinematic/video/13820697/healthmap-uses-social-media-to-help-track-ebola/

Patientified by the Social metals to field that Ecolar. International transport of the property of the Patient Color. International transport of the Patient Color. International Press for International Food Policy Research Institute. 30 Aldrich, D.

Coleman, J. 1988. 'Social Capital in the Creation of Human Capital.' The American Journal of Sociology. Vol. 94.

³²De Luque, M. F. S., & Sommer, S. M. (2000). The impact of culture on feedback-seeking behavior: an integrated model and propositions. The Academy of Management Review, 25, 829e849.

³⁴Candland, Christopher (2000). Faith as social capital: Religion and community development in Southern Asia. Policy Sciences 33: 355-374. ³⁵https://www.ifrc.org/en/what<u>-we-do/disaster-management/about-disasters/what-is-a-disaster/what-is-vulnerability/</u>

§ In certain parts of Myanmar, residents who cited strong social capital amongst themselves also cited the influx of jobless new migrants as the reason behind poor livelihoods in the area. While these migrants make up about 50% of the community, they were hardly embedded into the community.³⁶

2.4Role of social media

Technological advances in the modern world have been significantly shaping how people communicate and relate to one another. In particular, social media has provided cheap, effective and quicker means for people to connect, regardless of their distance or circumstances.

The question then begs whether social media helps build social capital. There is plenty of evidence that shows social media platform builds social capital by allowing for interpersonal relationships that otherwise may not have begun or developed in its absence. Its power is also exemplified in its ability to mobilise social movements, such as in the Arab Spring, through social networks that extended beyond kinship and ethnicity.³⁷ It also has demonstrated its ability to mobilise disaster response. For example, during the 2011 Thai Flood which affected 13 million people and caused 813 deaths, Twitter usage in the country soared by 20 percent, reflecting how important the platform was is disseminating crucial information, requests for help, volunteer opportunities and support announcements.³⁸

However, much like social capital's forms can be exclusive and perverse, so can social media. For example, not everyone in Thailand has access to social media, and excluded communities with little or no access to the Internet had significantly less access to information, as well significantly less power to vocalise their needs for assistance. As a result, there were reports of how migrant workers (largely from Burma, Cambodia and Laos) were denied access to relief centers.³⁹ Furthermore, questions were raised about verification of information, accountability, and appropriate roles and responsibilities.⁴⁰

Although social media ultimately reinforces social capital by strengthening people's abilities to connect to one another, its contents and the values embedded in those contents are the determining factors in whether they form the adhesive that builds cohesive and integrated communities.

2.5 Measuring social capital

Due to differences in the conceptualisation of social capital, debates continue about how to translate its theoretical components into valid and measurable constructs. 41 42 As such, researchers have not agreed on any standardised measurement tool. Instead, there currently exists a wide range of tools to measure social

³⁶Patrick Bolte, P. and Eucker, D. (2012) Of networks, norms, and trust: The role of social capital in reinforcing community resilience

[&]quot;Patrick Boite, P. and Eucker, D. (2012) of networks, norms, and trust. The folio of social explicit in reminding community resindence."

A chilov, Dilshod (2013). Social Capital, Islam, and the Arab Spring in the Middle East. Journal of Civil Society, 9 (3): 268-286.

Kongthon, Alisa et al (2014). "The Role of Social Media during a Natural Disaster: A Case Study of the 2011 Thai Flood" International Journal of Innovation and Technolology Management 11, 1440012.

Wall Street Journal, "Migrant Workers Left Behind in Thai Floods", 11 November 2011, available at: http://blogs.wsj.com/searealtime/2011/11/11/11/migrant-workers-left-behind-in-thai-floods/

⁴⁰ Sophonpanich, Wan (2012). "Flooding in Thailand: Flee, Fight or Float" Forced Migration Review No. 41

⁴ Kawachi, I., Kim, D., Coutts, A., & Subramanian, S. V. (2004). Commentary: Reconciling the three accounts of social capital. International Journal of Epidemiology, 33.

capital and its impact, many which have been developed without an accompanying assessment of its validity. 43, 44, 45, 46, 47, 48.

The results from this literature review underscored that while generic tools are often used to measure social capital in different cultural settings, it is acknowledged that social capital is a product of the prior history of political, constitutional and ideological.⁴⁹ This study deduced that a standardized quantitative tool may not be able to best capture social capital because it is inherently a product of a particular's place culture and history. That being said, having a strong anthropologically influenced qualitative research component to any measurement tool is a worthy effort.

2.6 Conclusion

Some form of social capital, no matter how minimal, must be in circulation in order for any community to sustain itself. Nonetheless, some studies have shown that social capital is neither inherently strong in nor equally distributed amongst all communities.

The nature of social capital (informal and formal) influences the resilience of the community and is a determining factor in the recovery process if mobilized during and after disasters. Individuals with better social capital, which are those with "stronger ties to their communities", were able to facilitate post disaster recovery.

In today's world, the social capital is moving to the virtual world with the use of social media by strengthening people's abilities to connect to one another. In particular, social media has provided cheap, effective and quicker means for people to connect, regardless of their distance or circumstances. However, its contents and the values embedded in those contents are the determining factors in whether they form the adhesive that builds cohesive and integrated communities.

Additionally, while the presence of social capital may be strong in a community, but it may still be insufficient in dealing with large-scale disasters.⁵⁰ Thus external interventions are needed, specifically to target vulnerable subgroups with little to no social capital, including women, children, the elderly, the disabled and the poor.⁵¹ This is because, due to structural inequity, their ability to access to governmental or other institutional aid might be compromised.⁵² Knowledge about their social capital (or lack thereof) may allow one to refine priorities and targeting mechanisms to strengthen preparedness and response.

Section 3 Findings – field work

3.1 Community participatory workshops

⁴³Buckner, J. C. (1988). The development of an instrument to measure neighborhood cohesion. American Journal of Community Psychology, 16, 771–791.

^{##}Grotater, C., & van Bastelaer, T. (2002). Understanding and measuring social capital: A multidisciplinary tool for practitioners. Washington, DC: World Bank.

##Grotater, C., & van Bastelaer, T. (2002). Understanding and measuring social capital: A multidisciplinary tool for practitioners. Washington, DC: World Bank.

##Harpham, T., Grant, E., & Thomas, E. (2002). Measuring social capital within health surveys: Key issues. Health Policy and Planning, 17(1), 106–111.

##Hean, S., Cowley, S., Forbes, A., Griffiths, P., & Murrells, T. (2003). An examination of the potential to identify an instrument reflecting measurable attributes of social capital—Final report. London: HDA.

⁴⁷Narayan, D., & Cassidy, M. F. (2001). A dimensional approach to measuring social capital: Development and validation of a social capital inventory. Current Sociology, 49(2), 59–102.

⁴⁸Yang, M. J., Yang, M. S., Shih, C. H., & Kawachi, I. (2002). Development and validation of an instrument to measure perceived neighbourhood quality in Taiwan. Journal of Epidemiology and Community Health, 56(7), 492–496.

Szreter, S., & Woolcock, M. (2004), Health by association? Social capital, social theory, and the political economy of public health, International Journal of Epidemiology, 33, 1–18.

Green, G. (2014), The role of social capital in disaster resilience - A research report on the influence of social capital on disaster resilience in the Ayerwaddy Delta, Myanmar

⁵¹ Bernier, Quinn and Meinzen-Dick, Ruth (2014). Resilience and Social Capital.
52 Aldrich, David (2010). "Fixing Recovery: Social Capital in Post-Crisis Resilience." Journal of Homeland Security.

This section contains the summary of findings from the three participatory exercises conducted in Sa Kaeo, Chacheongsao and Ubon Ratchathani. Community members were invited to share their community disaster history, shocks and stresses as well as social networks. Perceptions of the characteristics of a resilience community were also explored as well as their collective self-ranking in terms of being a "resilient community".

The data collected from these workshops are included in Annex 6 (Sa Kaeo), Annex 7(Chachoengsao) and Annex 8 (Ubon Ratchathani).

3.1.1 Brief profile of communities



Sa Kaeo is a landlocked province in the eastern part of the country that borders with Banteay Meanchey and Battambang of Cambodia. It borders the forested mountains of the Sankamphaeng Range and the Dangrek Mountains to the north. To the south are the plains and foothills of the Cardamom Mountains, which are mostly deforested.

Chachoengsao, which is Sa Kaeo's southwestern neighbouring province, has a short coastline. The western part of Chachoengsao is the low river plain of the Bang Pa Kong River, which is used extensively for farming rice. To the east is hillier terrain, with an average height of more than 100 m above sea level.

Ubon Ratchathani is one of the northeastern provinces of Thailand, and the country's easternmost. It is the furthest away from Bangkok among the 3 communities. To the north and east, it borders Salavan and Champasak of Laos, and to the south, it borders with Preah Vihear of Cambodia. The Mun River joins the Mekong River and forms the north-eastern boundary of Thailand with Laos.

While the three communities were similar in terms of their economic profile with an average salary of 50,000-60,000THB per year, communities in Sa Kaeo and Chachoengsao are more similar in terms of livelihood activities, such as agriculture and rice farming, whereas the majority of the communities in Ubon Rachathani were sculpture stove (charcoal) craftsmen.

Part of the reason both Sa Kaeo and Chachoengsao were selected for this study was that they were affected during the flood in 2011. This was particularly the case for Chachoengsao which is located in a downstream area. Furthermore, it had also suffered another flood in October 2013 when the Bang Pakong River's banks burst, resulting in 50cm of water in some villages.

3.1.2 Internal and External Resources and Relationships

	Sakeo/Urban	Chach	oengsao/Rural	UbonRachathani/Urban (CBDRR)
	Head of village		ad of village	Head of village
	School director	Village h	nealth volunteers	Youth group
	Rice bank	Women's group development		Fishery group
\geq	Women's group		derly group	Reserves group
Ξ	Village health volunteers	Savin	ig bank group	CBAT
E	Civil defense volunteers	R	lice group	Waste bank
Inside the community	Conservation groups (cattle)	Fa	rmer group	Long tail boat group (conservation)
8	Microfinance group	Fer	tilizer group	Funeral group
the	Community welfare groups	Solving	g poverty group	Potter (occupation) group
<u>e</u>	School		of agriculture	Sangsook media
Sic	Temple	Re	scue team	Sports community club
=		Vi	illage fund	Chang temple
		Mothe	er of land fund	Welder occupation school
		Fu	ineral fund	CBAT
				Mother of land fund
	Assistant district officer	Club I	nead of village	Warinchamrap hospital
	Village savings groups		School	SME bank
	Farmers bank		Temple	Ubon university
	Agriculture cooperatives		i Red Cross	Patjaphat University
	Chapters		lice station	Fishery of Ubon province
	Field army (Rangers)		cial security	Takonglek primary school
\geq	Provincial disaster prevention and		promotion center	Buddhist of Ubon province
Ē	mitigation		ct agriculture	Baan Mun Kong (Sustainable group)
E	Community development district		representative	Thai Red Cross
	District livestock		rict administrative	Police
8	District fisheries		ization (SAO)	Kamnamsap Municipality
the	District agriculture		l development	Social development
<u>e</u>	District officers		e district department	Provincial administration
tsic	Rescue team		al administration	Royal representative
Outside the community			ue foundation	Provincial disaster prevention and
			an foundation	mitigation
			thai foundation	District agriculture
		Fune	ral foundation	Social security
				Primary care unit people
				Human development
				Ubon Public health province
	La alla dale e la		Dublic costs	Warinhamrap Public Health
	Individuals		Public sector	
	Community groups		Non government age	
	Private sector		Government agencies	
	Others			

The communities identified a wide range of connections within and outside the community including individuals, community groups, private and public sectors, as well as government and non-government agencies. Table 3 highlights the importance and diversity of relationships within Thai communities which were perceived to be the community's intricate networks for support, services, guidance and information.⁵³

Overall, the commonalities in terms of the social network across the three communities were as follows:

⁵³ As the objective of this study was to provide a broad review of social capital in Thai communities, the study team did not investigate in depth on how and why certain social networks were formed and/or the reason that one network was more/less important for one community and not the other.

- § The head of the village was unanimously perceived to be the pillar for social cohesion and harmony;
- § Relationships with community groups and government agencies were central to the communities and were typically expected to be providing services and support;
- § Schools and temples are tightly linked to the communities' network; and
- § Bonding social capital seemed to be common across the three communities with resource/livelihood related as main interest, such as rice, fertilizers, conservation/cattle, farmer, and pottery.

However some notable differences were also observed and likely attributable to their village leaders' respective influence and relationship with the external agencies:

- § Chachoengsao has stronger connection to funds and foundations both inside and outside the community; whereas the Ubon Ratchathani has stronger partnership with private and public sectors inside and outside the community; and
- § Each community had also slightly different perceptions about who needs more support in the community, such as women (for Sa Kaeo and Chachoengsao), youth (Ubon Ratchathani) and the elderly (Chachoengsao).

3.1.3 Shocks and stresses

Throughout the workshops, the team focused on understanding the range of shocks and stresses as perceived by the communities, and among them, which they felt were most important. This discussion was then used to explore what makes their community resilient. The shocks and stresses they prioritised do not necessarily reflect the reality in terms of their likelihood and level of impact.

Natural hazards feature strongly. This is predictable as they are likely to be common across these communities. All three communities singled out flooding to be the main shock for them. This finding suggests that the threat of flooding must be comprehensively understood in developing appropriate resilience programmes. This highlights the importance of DRR, and suggests that programmes address these issues in a more standardised way.

The other stresses mentioned were drought and windstorm for Sa Kaeo and Chachoengsao and smoke from charcoal, drugs, sand removal from river and increased population for Ubon Ratchathani.

3.1.4 Factors contributing to resilient community

Communities were asked 'what would make your community safe and resilient?' in the context of the shocks or stresses they had previously mentioned. A very wide range of factors were listed as contributing to their safety and resilience. An analysis of the factors prioritised in each community workshop suggested these could be grouped under 5 themes⁵⁴:

- Mitigation
- Evacuation
- Meeting basic needs
- Recovery
- Coordination

⁵⁴ These groupings were identified to facilitate analysis and presentation of the fieldwork findings and should be seen as complementing or supplementing the standard disaster resilience characteristics.

This list of 30 summary factors grouped according to themes are summarised below.

Mitigation

A safe and resilient community takes measures to mitigate their hazards:

- 1. Has a disaster response and surveillance plan
- 2. Has access to necessary equipments like phone, loud speaker and boat;
- 3. Cleans homes and environment to mitigate water and vector borne disease;
- 4. Maintains rivers, drainage and irrigation systems;
- 5. Undertakes mitigation activities to address soil erosion; and
- 6. Keeps things on higher grounds.

Evacuation

A safe and resilient community can evacuate:

- 7. Observes natural changes or environment to provide early warning;
- 8. Receives early warning from external media sources, and village heads;
- 9. Has an established place to evacuate to;
- 10. Has an early warning communication system;
- 11. Has a pre-prepared 'pack' of valuables and important documents
- 12. Can evacuate people and property
- 13. Can take shelter in a safe place in houses

Meeting Basic Needs

A safe and resilient community is able to meet its basic needs:

- 14. Stockpiles food and medical supplies
- 15. Can request assistance for and provide relief items (food, shelters, medical etc) to affected people
- 16. Can administer first aid
- 17. Can cook and distribute food internally

Recovery

A safe and resilient community is able to recover:

- 18. Has livelihoods support from district or provincial, like vaccination for livestock, new fishes, and new seeds
- 19. Cleans its homes and environment as part of the recovery process
- 20. Can repair damaged houses
- 21. Can replant crops and plants if they are damaged
- 22. Has external support to assess and repair damages of and repair infrastructure e.g. roads and power

Coordination

A safe and resilient community coordinates:

- 23. Has a good leader
- 24. Has a strong network of external actors providing equipment to prevent/assist recovery
- 25. Has access to technical advice and support from external agencies
- 26. Organises community recreational activities
- 27. Can communicate, internally and externally
- 28. Exchanges information with the government and other actors
- 29. Has community organisations, internal support mechanisms and coordination mechanisms

30. Coordinates with the Red Cross

3.1.5 List and rank of resilience factors

	Sa Kaeo/Urban	Chachoengsao/Rural	Ubon Ratchathani/Urban (CBDRR)
Mitigation	Has a disaster response and surveillance plan (2) Has access to necessary equipments like phone, loud speaker and boat (5)		

The final exercise of the community workshops invited the participants to select the five most important factors from the list which they had generated from exercise 2 (refer 3.1.3) for a resilient community. They were then asked to rank their community along those five factors.

Table 5: Thematic resilience factors perceived to be important in each community

Has community organisations, internal support mechanisms and	Has a good leader (10)	Has a good leader (10)		
coordination mechanisms (10) Exchanges information with the	Exchanges information with the government and other actors (10)			
government and other actors (10)	Has community organisations, internal support mechanisms and	and stresses (10)		
	coordination mechanisms (10)	Exchanges information with the government and other actors (10)		
		Can communicate, internally and externally (10)		
	Observes natural changes or environment to provide early warning + Receives early warning from external media sources, and village heads (8)	Receives early warning from external media sources, and village heads (10)		
	internal support mechanisms and coordination mechanisms (10) Exchanges information with the	internal support mechanisms and coordination mechanisms (10) Exchanges information with the government and other actors (10) Has community organisations, internal support mechanisms and coordination mechanisms (10) Observes natural changes or environment to provide early warning + Receives early warning from external media sources, and		

3.1.6 Workshop summary

Overall, social networks appeared to be an intrinsic mechanism for coping and, expressed as drawing on the strength of "bridging social capital" like government and community groups, for bringing in additional resources. It was observed that while the communities tend to have strong bonding social capital and some bridging capital, they may often have very little linking capital. As such, there is a risk that, when individuals are not able to draw on the same resources through these social networks, relying on these formal networks may increase social inequalities.

Most importantly, the role and responsibility of leaders in ensuring that the community has confidence and trust in them came across strongly from the workshop. The leaders' role is complicated because, it requires that they see -- that they see the social exclusion, that they see the stories, that they see the circumstances in which the community is working (or not working) together. That culture is important, and a leadership role is to be sensitized and see where is the social capital, what it can be, and close the gap between the positive and negative social capital.

3.2 Survey

3.2.1 Study population

Household interviews were conducted with 84 individuals, aged between 18 to above 56, across the three communities to assess their sense of social capital within their respective communities. The families come from three communities in three different provinces, one rural, one urban and another urban with DFATD-funded CBDRR intervention. Of the individuals who were interviewed, slightly more than 40% of them were aged 56 and above, and more than 75% had lives in that community for all their lives.

Table 6: Profile of survey population

Age group	Sa Kaeo	Chachoengsao	Ubon Ratchathani						

	Female	Male	Total	Female	Male	Total	Female	Male	Total
18-25	0	0	0	0	0	0	1	0	1
26-40	1	1	2	3	0	3	9	0	9
41-55	6	8	14	6	3	9	8	4	12
56 and above	8	5	13	1	2	3	5	13	18
Total	15	14	29	10	5	15	23	17	40
% of population staying here all their lives	73.3	78.6		80.0	100.0		100.0	82.4	

3.2.2 Cognitive social capital scoring indices

Refer Annex 10 for the composition of survey questions that make up each index.

Overall, the three communities expressed high scores for their "attachment to place", "social harmony" and "social embeddedness" despite their distinct differences education, wealth, and social status. Interestingly, the respondents' diversity however was reflected in the low scores in community networks. This indicates the need to invest in both bonding and linking social capital in these areas.

Table 7: Summary scoring indices by specific indicators

Component	Indicator	Sa Kaeo	Chachoengsao	Ubon
				Ratchathani
	Attachment to place	0.81	0.91	0.94
Sense of community	Social equality	0.69	0.67	0.74
Sense of Community	Social harmony	1.00	0.99	0.92
	Social embeddedness	0.81	0.75	0.79
	Membership density	0.85	1.0	0.71
	Membership diversity	0.77	0.63	0.81
Community networks	Members' participation	0.65	0.44	0.52
	Network effectiveness	0.77	0.70	0.64
	Inter-organizational ties	0.67	0.85	0.69
	Civic engagement	0.73	0.82	0.75
Trust	Social trust	0.71	0.63	0.67
	Trust in institutions	0.60	0.63	0.70
Support	Mutual support	0.71	0.79	0.69
	External support	0.63	0.63	0.68

Below 0.70 will be considered as "low scores" for this study

Similarly, the indices for "trust" and "support" also fared lower than expected. This finding is noteworthy, particularly because during the community participatory workshops, participants had indicated a higher level of trust and support received from others as well as external institutions.

Table 8: Average scores of cognitive social capital

rabio erriverage ecores er eegriiire ecorai capital						
	Sa					
	Kaeo	Chachoengsao	Ubon			
Sense of community	0.83	0.83	0.85			
Community networks	0.74	0.74	0.69			
Trust	0.66	0.63	0.69			

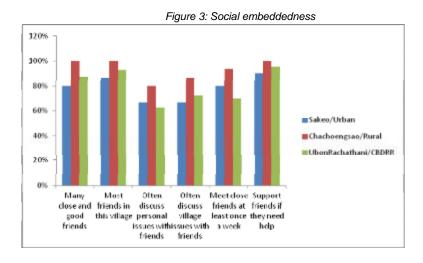
Support	0.67	0.71	0.69		
Average	0.72	0.73	0.73		

Below 0.70 will be considered as "low scores" for this study

While in most cases, we expect qualitative and quantitative results to support each other, this particular study seemed to indicate otherwise and thus points to the usefulness of an independently administered individual survey. Based on workshop results alone, the communities were characterized as inclusive and well-organised - but whereas this may be true from the perspective of the obviously well-connected and socially embedded workshop participants, survey results show that it is likely that many other community members remain on the fringes of this "well-connected" community life.

3.2.3 Sense of community

The survey asked a number of questions on the people's sense of community in the village. One particularly telling question on the bonding social capital is the level of engagement respondents had with other people in the village (refer Figure 3). As expected, ties with neighbours, close friends and people of the community seemed to be weaker for urban communities than in rural, and there was a significantly smaller percentage of survey respondents who stated that they discussed personal and community issues with friends.



The figures for senses of attachment to the place and social harmony were strikingly high (Refer figures 4 and 5, respectively). More than 75% of respondents lived in the communities all their lives; and expressed "not ever wanting" to leave their hometown for better job prospects.

Figure 4: Attachment to place

Figure 5: Social harmony

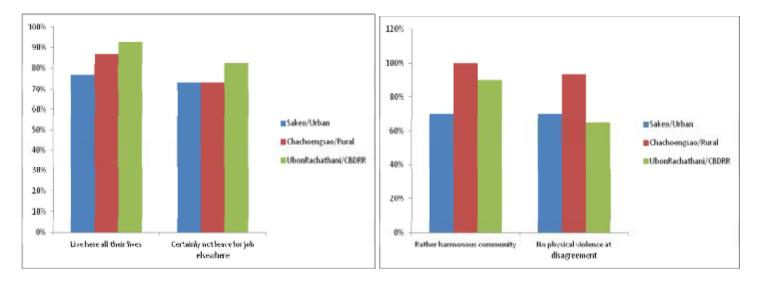
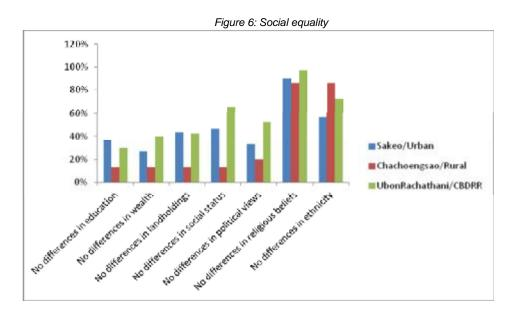
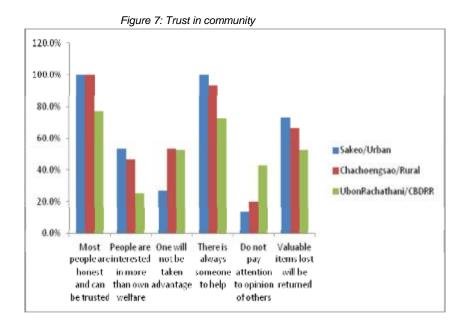


Figure 6 shows how communities are mostly bonded through religious beliefs and ethnic ties. However, it was interesting to note that Chachoengsao expressed the most differences in terms of education, wealth, social status, land and political views; yet they had expressed the highest level of social embeddedness (Figure 3) and social harmony (Figure 5).

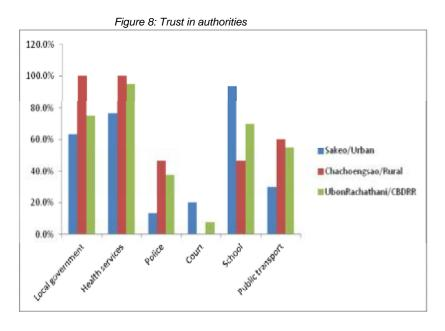


3.2.4 Trust

Figure 7 is a set of questions on generalised trust. The answered revealed that 100% of Sa Kaeo and Chachoengsao communities, as well as above 75% of UbonRachthani communities perceived "people" (presumably those they do not know) to be "honest and can be trusted". The community in Sa Kaeo also perceived that help is likely to be always available; whereas there was a small dip in terms of percentages for Chachoengsao and Ubon Ratchathani, hovering at around 70%. Less than 50% of them perceived the people in the village to be interested in the welfare of others or would not taken advantage of others.

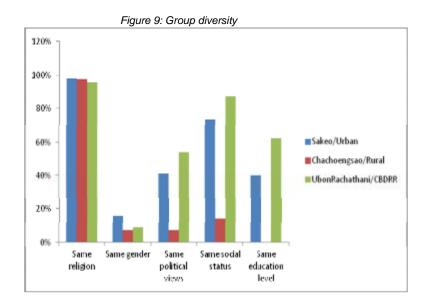


There was, overall, decent level of trust in local government and health services, which was above 60% for all communities. That being said, there was also considerable distrust in the police and the court. The mixed messages in terms of generalised trust seemed to be a consistent issue across the communities.

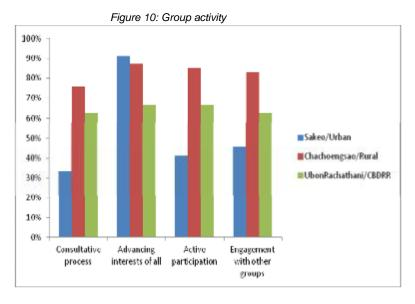


3.2.5 Community networks

Figure 9 shows that the groups in the communities are generally homogenous in terms of religion. It was striking that the rural community is the most heterogeneous in terms of its community network as compared to the other two urban communities.

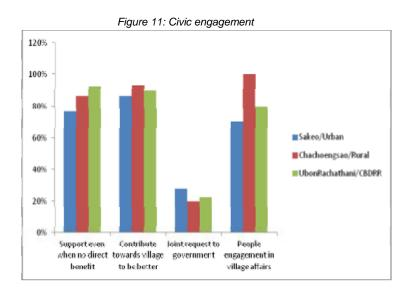


Interestingly, the survey data on civic engagement shows that Chachoengsao community is the most active, that is four in five respondents are active or is a leader of the networks, whereas the two urban communities saw two to three respondents to be just as active, respectively. The rural groups are also generally more consultative and engaged more with other groups, indicating stronger bridging and linking social capital. However, it was noteworthy that the Sa Kaeo community perceived their groups to be most effective in terms of advancing interests of all members. In other words, despite the low levels of participation, consultation and engagement with other groups, the findings seem to suggest that those who do join the network in Sa Kaeo are benevolent and better connected.



The data showed that the Chachoengsao community is consistently and significantly more engaged in the village affairs, and contribute towards the betterment of the community even if there is no direct benefit towards

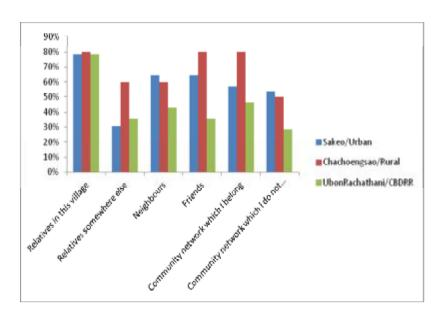
family or self. This may indicate the cohesiveness of the rural community and their trust in leadership despite the stark difference.



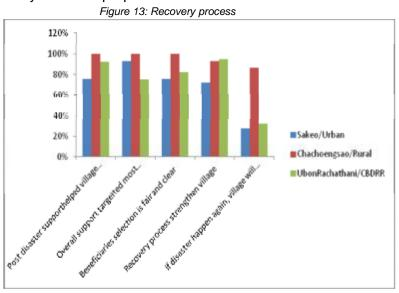
3.2.6 Support

Informal social networks form an important resource for people to turn to in times of trouble or need. Often deriving from immediate social ties, the prevalence of this phenomenon is an important component in our assessment of the use of social networks in disasters. The results of the survey show that the use of familial ties is present in most relationships between people. In the questionnaire the significance of such ties in times of disasters was assessed in terms of the degree to which people believe that access to support is always or often possible through these informal networks. Nearly 80% of respondents believe that relatives in the same village will be their best support; whereas in Chachoengsao, the respondents believe that friends and community networks which they belong are just as reliable.

Figure 12: Community support

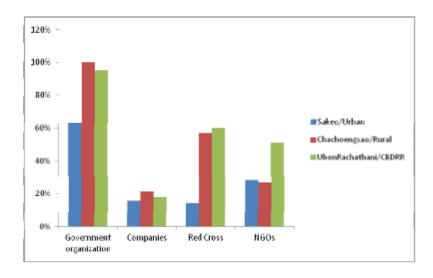


Over 70% of the respondents believe that disaster recovery processes in the past had helped the community, supported the most vulnerable and strengthened the village. However, less than 25% of Sa Kaeo and Ubon Ratchathani respondents think that their community will suffer less losses when the next disaster strikes again. This information, again, contradicts findings from the community workshop where the participants expressed high confidence in their community's level of preparedness



Government organisations are communities' first source of support in times of disasters, followed by Red Cross and NGOs. In Sa Kaeo, Red Cross presence was less than that of private companies and other NGOs.

Figure 14: Collaboration with external agencies



3.2.7 Survey summary

This survey identified much higher levels of "community support" in the rural than in urban communities. The presence of such a spirit illustrates the potential risk and trade-offs of urbanization as Thailand continues to economically develop. Fostering social networks need to take account of such changing conditions, particularly as it relates to linking social capital so as to ensure that they are equitable and non-divisive.

Very few people expressed a lack of bonding social capital, implying that it is all the more marginalizing for those few who have weak networks. In this way, there may also be a downside to a tightly-knit community, particularly for groups like migrants, minorities and outsiders.

In summary, key challenge is to simultaneously strengthen linking capital and foster an inclusive bonding capital without compromising the strengths and benefits of existing family and community-based capital.

Section 4 Conclusion

In this study, we explored social capital in diverse areas of Thailand, to understand people's sense of belonging, their ties to one another and their perceptions of trust and support. Despite the attachment and harmony that people feel towards their community, levels of social trust are low. This has implications not only for Thai communities' abilities to respond to and cope with disasters, but also in their abilities to prosper and thrive towards national economic progress. There may also be implications of how Thailand will perform and be affected by the ASEAN Economic Integration in the future.

As we saw in Section 2 and 3, Thai communities can be characterised as a society built on strong ties, albeit ones primarily with family, together with other locally-based ties with friends and neighbours. To that extent, it is clear that in their immediate networks, people care and look out for each other, which includes women, disabled and elderly. It is therefore a society of very strong immediate networks, in that very few people lack support network. However, this means that for the minority that do lack social capital, life can be extremely difficult. As such, investments in social capital must ensure that they are broad-based and inclusive, with a focus on integrating marginalised populations, ranging from like undocumented migrant communities to political and religious minorities.

4.1 Reducing social exclusion through addressing participation between social capital groups

Structural social capital

Recovery

Meeting basic needs

Mitigation

Coordination

Evacuation

Community networks

Sense of community

Community

Sense of community

Community

Sense of community

Figure 15: Theory of change using concept of social capital in community resilience

Conceptual diversification and operational variety of social capital pose challenges for the measurement of the concept. The three communities analysed in this study further illustrated how the concept needs to be contextualized in accordance with local conditions in order to extract benefits from it. It is clear that building linkages between segmented and homogenous networks is an enormous challenge for the country, not least given the context of an ongoing political crisis. Improving social cohesion, in part through the building of inclusive social capital, however, is essential for the future stability and prosperity of the country. The study team hopes that this report will spark debate on the ways and means of strengthening linking social capital life obstacles that work to reduce social exclusion and marginalisation of different social groups.

4.2 Investments in leadership to strengthen linking and/or inclusive social capital

Most importantly, leaders play a critical role as the community has confidence and trust in them. The importance of this role has been raised many times throughout this study. The leaders' role is complicated because, it requires that they see -- that they see the social exclusion, that they see the stories, that they see the circumstances in which the community is working (or not working) together. That culture is important, and a leadership role is to be sensitized and see where is the social capital, what it can be, and close the gap between the positive and negative social capital.

Social trust binds societies together and helps them function more smoothly and efficiently, particularly in times of crises. A lack of trust, in contrast, has the tendency to make such processes more laborious and fractious. Careful attention must be made to understanding and addressing the social norms that underlie distrust before building or strengthening bonding ties in a community.

TRCS needs to recognize the limitations of local social capital, which may not be well-positioned – whether it be geographically, economically or politically – to mobilise resources that are beyond the communities' reach, and thereby requiring external assistance. One key example is the stressor caused by drug usage among

⁵⁵ Devine F and Roberts JM (2003) Alternative approaches to researching social capital: A comment on van Deth's measuring social capital. International Journal of Social Research Methodology 6(1): 93–100.

young people in Ubon Ratchathani. While community-based projects with this group could be the foundation for building inclusive and/or linking social capital, such issues require more than local collective action, but rather wider professional help and alternative livelihoods and hobbies which may be sourced from elsewhere.

4.3 Role of RCRC to create enabling environments in involving social capital groups

The role of RCRC in fostering social capital should be through the creation of enabling environments that encourage and sustain bottom-up initiatives and that remove obstacles to the forming of bridging and linking relationships and networks. New social capital indicators or measurement⁵⁶ are likely not needed, but rather, key characteristics of this study's methodology (which were mainly adapted from VCA tools) could be incorporated as part of future CBDRR framework for community risk assessments and participatory planning; identify guidelines and good practices within the context of community resilience.

4.4 Diversify options in monitoring, defining and measuring impact of social capital

Over the course of the two-month study, the following themes and issues emerged as overarching considerations for measuring social capital and resilience:

- § Social network analysis: Current study analysis on social networks is still limited in depth. For example, the *number* of formal and informal groups to which a household belongs may not be as relevant as the *types* of groups to which they belong. A comprehensive mapping and assessing exercise of the interactions and relationships between groups may be more insightful for understanding the interconnectedness between people, communities and organizations.
- § Case studies: Both objective and subjective approaches are important in measuring social capital and resilience. For example, determining what constitutes a shock for a target group is necessary and prerequisite to analyzing types of inclusive social capital which facilitate the community to respond to shocks. Furthermore, an individual's actual level of social capital may not tell us much as his or her relative level of social capital in comparison to other members of the community. Social capital could be measured subjectively, using consultative/participatory documentation processes to shed light on higher level factors of social capital and resilience that are difficult to capture through objective measures.
- § Piggy-backing on existing data collection tools: Temporal considerations are critical to measuring social capital. For example, the length of time required to affect changes in social capital for resilience building may be longer than most programme timelines, which conflicts with the need to report on programme impacts on annual basis. On the other hand, important information might be missed altogether if measurement were to occur only at baseline and end-line. Rather than administering lengthy processes, a core set of social capital questions that could be integrated into existing VCA tools should be developed together with TRCS and IFRC to reduce the likelihood of assessment fatigue through fewer and more streamlined surveys.

This report has sketched some of the key characteristics of social capital in Thailand. Immediate social ties and networks comprised of family, close friends and neighbours are very strong. The broader social fabric, however, is characterised by low social trust, low trust of "authorities" and a high reliance on homogenous

⁵⁶ Social capital and resilience are determinants of an outcome, such as food security, poverty, nutritional and health status. The degree to which a particular household, or community may be considered resilient is determined in part by their ability to maintain or improve their well-being in the event of periodic shocks.

networks. It is a context in which preferential treatment could be detrimental towards social cohesion. This report has aimed to provide the basis for addressing some of those issues. But it has also tried to show that while social capital serves a crucial function in Thai society and merits attention, it alone is not sufficient for disaster risk reduction. Rather, social capital must be seen as a fundamental element in a package of interventions that to provide an enabling environment

Annex 1 Terms of Reference (TOR)

Red Cross and Red Crescent (RCRC) National Societies around the world implement various risk reduction and development programmes at local level (mainly district, sub-district and community), working with a wide range of stakeholders, both within and outside the targeted communities or villages. Amongst other community-based interventions and approaches, Community Based Health and First Aid (CBHFA) and Community Based Disaster Risk Reduction (CBDRR) are the most dominant approaches that we use within RCRC as the vehicles to strengthen the community safety and resilience.

In 2012 the IFRC/Asia Pacific Zone carried out similar study focusing on Myanmar, Bangladesh and Nepal. The study's main purpose was to research and understands the role of social capital in RCRC community-based programming; how existing community programmes use social capital (consciously or unconsciously) for building resilience; and how we could systematically incorporate the concept of social capital to improve our programming. Furthermore, the study looked in to the existing participatory planning tools in terms of how best we could use them in capturing the elements of social capital in community risk assessments and provide recommendations on areas that need evolution and use of additional tools, keeping in mind that the primary users of these tools will be RCRC branch staff and volunteers. The full report is available for reference.

Working with communities requires an in-depth assessment and analysis of existing societal structures; of various dynamics and individual relationships within the community; of formal and informal community networks; and of relationships that community members maintain with different service providers, traders and individuals outside the community. A thorough understanding of these factors or the key elements of 'social capital' is important as these can positively or negatively influence the desired outcomes of a project. Furthermore, this knowledge would help RCRC staff and volunteers to better plan and implement community-level activities at all stages of the project cycle.

Although we engage with various social networks, community groups and formal community-based organisations (CBOs) in RCRC community-level risk reduction programming, we do not necessarily make a conscious effort to get an in-depth understanding of how the social capital can positively or negatively contribute to building resilience. Some of the participatory planning and risk assessment tools that we have been using in RCRC to capture various social capital elements, however, there are needs for further strengthening skills and knowledge through a systematic in-depth analysis to understand the problem statements as well as underlying causes in order to make realistic contribution for resilience by incorporating social capital aspects into our programming.

The IFRC Southeast Asia Regional Delegation (SEARD) carried out six different Disaster Risk Reduction Field Sessions (DRR/FS) for the RCRC colleagues of National Societies across the Asia Pacific Zone. Two case studies were developed for showcasing. One is related to the process whereas another one is related to the impact. During these field school sessions, participants developed the proposal of targeted communities along with community members which also reflected the social capital elements. DRR/FS sessions focused to provide the skills and knowledge on in depth assessment, systematic analysis, identification of problem statement and underlying causes to participants. One of those field schools session was conducted in Chang Mai, Thailand in 2012 for participants from the Thai Red Cross (primary target) and few representatives from Laos Red Cross (secondary target). Proposal of that specific community is available.

From a practical point of view, we also need to acknowledge that most of our field staff and volunteers who work at the community level do not possess the required level of education and skills to analyse the highly complex socioanthropological concepts such as social capital. Therefore, it is important to provide them with clear and simple guidance on how to capture the essentials of social capital aspects.

Alignment to the IFRC's objectives and strategy

The vision of our Strategy 2020 (S2020) is to inspire, encourage, facilitate and promote at all times all forms of humanitarian activities by national societies with a view to preventing and alleviating human suffering, and thereby contributing to the maintenance and promotion of human dignity and peace in the world.

The overall purpose of this study is to research and analyse the role of social capital in building community resilience and recommend how best RCRC volunteers and staff could incorporate the key elements of social capital into community programming. The study will contribute to four business lines of IFRC secretariat:

Business Line 2: "To grow Red Cross Red Crescent services for vulnerable people"

Business Line 3: "To strengthen the specific Red Cross Red Crescent contribution to development"

Business Line 4: "To heighten Red Cross Red Crescent influence and support for our work"

Business Line 5: "To deepen our tradition of togetherness through joint working and accountability"

Project objectives

The specific objectives of the study are:

- To analyse the findings of literature review and the field investigations and to show: a) how social capital positively or negatively impacts the desired project/programme outcomes; b) how we could systematically incorporate the relevant elements of social capital to improve RCRC community-based programming and thereby contribute to a positive change in strengthening resilience in remote as well as urban setting.
- To review TRCS existing approaches and tools as well as materials and make recommendations on: a) how best we could use them to capture the key elements of social capital in community risk assessments and participatory planning:
 b) areas for modifications in the tools, materials and approaches and; c) use of additional approaches/ tools and materials, keeping in mind that the primary users of these tools will be RCRC branch staff and volunteers.
- To define a standardized approach for monitoring the impact of social capital within programme implementation period and include guidance for defining the baseline information and indicators for understanding how to measure the influence of enhanced and sustainable social capital.

Desired outcomes

The expected outcome of the consultancy is to enhance the concept of technical team of SEA RCRC Societies on elements of social capital and will consider incorporating those elements while designing the development programs in their specific context.

Consultancy outputs

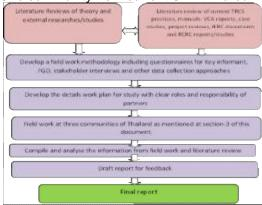
- An **inception document** outlining the details of the work plan, methodology, tools that will be used during the study.
- A **draft report** to engage the people who are not directly involved in this study to get their wider inputs to review their perspective in line of social capital elements for community resilience perspective.
- A **final report** that analyses the findings of the literature review and the field investigations as outlined in the objectives; provides the recommendations and guidance on how to use the existing community-based approaches and tools to capture key elements of social capital in programming and identify the areas that need tweaking.

Method of delivery and reasons for selecting that method

- a. Conduct a literature review covering the last 05-10 years of work done by other agencies/individuals regarding the role of social capital in building resilience. This will include the linkages to resilience / community resilience to frame the discussion and reinforce the role of social capital.
- b. Conduct a field study to investigate how existing community programmes use social capital (consciously or unconsciously) for building resilience by looking at: a) community-based health and behavioural change communication (BCC) activities, CBDRR, watsan and other: b) the formal and informal linkages between local RCRC branches, service providers, traders, communities and other stakeholders; c) the activities or ways of working to avoid unsustainable approaches or unrealistic expectations among stakeholders concerned (communities, local governments, ours).

The field study will take place in Thailand. For the purpose of leveraging already existing experiences to advance the study on social capital elements, three different profile/scenarios communities have been suggested by the TRCS:

- One community from 2011 flood affected area.
- One community from urban area.
- One community from current CBDRR area.



Annex 2 Documents and Literature

Achilov, Dilshod (2013). Social Capital, Islam, & Arab Spring in the Middle East. *Journal of Civil Society*, 9 (3): 268-286. Aldrich, D.R. (2010). Fixing Recovery: Social Capital in Post-Crisis Resilience. *Journal of Homeland Security*

Aldrich, D.R. (2011). Social, not physical, infrastructure- the critical role of civil society after the 1923 Tokyo earthquake

Aldrich, D.R. (2012). Social Capital in Post Disaster Recovery: Towards a Resilient and Compassionate East Asian Community, in Sawada, Y. and S. Oum (eds.), *Economic and Welfare Impacts of Disasters in East Asia and Policy Responses*. ERIA Research Project Report 2011-8, Jakarta: ERIA.

ARUP International Development (2011). Characteristics of a Safe and Resilient Community. *Community Based Disaster Risk Reduction Study*

Barta, P., Wakabayashi, D. & Fairclough, G. (2011). After Tsunami, a Mayor Plants Seeds of Renewal. Available on:

- http://online.wsj.com/news/articles/SB10001424052970204770404577082500328478624
- Beaudoin, C.E. (2007). News, Social Capital and Health in the Context of Katrina. *Journal of Health Care for the Poor and Underserved 18: 418–430.*
- Beaudoin, C.E. (2012). Relationships matter: the application of social capital to disaster resilience. *National Disaster Resilience Roundtable report*.
- Bernier, Q. & Meinzen-Dick, R. (2014). Resilience and Social Capital
- Bolte, P. & Eucker, D. (2012). Of norm, networks, and trust: The role of social capital in reinforcing community resilience.
- Buckner, J. C. (1988). The development of an instrument to measure neighborhood cohesion. *American Journal of Community Psychology, 16, 771–791*
- Candland, Christopher (2000). Faith as social capital: Religion and community development in Southern Asia. *Policy Sciences 33: 355-374.*
- Colburn, L. (2011). Resilience, vulnerability, adaptive capacity, and social capital. Available on:

 http://www.st.nmfs.noaa.gov/st5/social/documents/Resilience,%20vulnerability,%20adaptive%20capacity,%20and%20social%20capital_Colburn.pdf
- Coleman, J. 1988. Social Capital in the Creation of Human Capital. The American Journal of Sociology. Vol. 94.
- De Luque, M. F. S., & Sommer, S. M. (2000). The impact of culture on feedback-seeking behavior: an integrated model and propositions. *The Academy of Management Review, 25, 829-849*.
- Devine F & Roberts JM. (2003). Alternative approaches to researching social capital: A comment on van Deth's measuring social capital. *International Journal of Social Research Methodology* 6(1): 93–100.
- European Commission Directorate-General for Employment, Social Affairs and Equal Opportunities. (2007). Social Cohesion, Trust and Participation: Social Capital, Social Policy and Social Cohesion in the European Union and Candidate Countries 2007. Monitoring Report prepared by the European Observatory on the Social Situation. Available on: http://ec.europa.eu/employment_social/spsi/docs/social_situation/2007_mon_rep_soc_cap.pdf, p.8 Field, J. 2003. Social Capital. Routledge, London.
- Floresa, E.C., Carneroa, A.M., & Bayer, A.M. (2014). Social capital and chronic post-traumatic stress disorder among survivors of the 2007 earthquake in Pisco, Peru. Social Science & Medicine 101: 9-17
- Glantz & Johnson (2004). Resilience and Development
- Baser and Morgan, Capacity, Change and Performance"; Resilience Alliance, "Key Concepts: Resilience," Available on: http://www.resalliance.org/index.php/resilience.
- Gree, K. (2014). The Role of Social Capital in disaster resilience.: A research report on the influence of social capital on disaster resilience in the Ayerwaddy Delta, Myanmar.
- Grootaert, C., & van Bastelaer, T. (2002). Understanding and measuring social capital: A multidisciplinary tool for practitioners. Washington, DC: World Bank.
- Hanna, K. S., Dale, A., & Ling, C. (2009). Social capital and quality of place: Reflections on growth and change in a small town. *Local Environment*, 14(1), 31–44.
- Halpern, D. (2004). Social Capital. Cambridge: Polity Press.
- Harpham, T., Grant, E., & Thomas, E. (2002). Measuring social capital within health surveys: Key issues. *Health Policy and Planning, 17(1), 106–111.*
- Hean, S., Cowley, S., Forbes, A., Griffiths, P., & Murrells, T. (2003). An examination of the potential to identify an instrument reflecting measurable attributes of social capital—Final report. London: HDA.
- HealthMap uses social media to help track Ebola:
 - http://www.usatoday.com/media/cinematic/video/13820697/healthmap-uses-social-media-to-help-track-ebola/
- IFRC (2011). The Red Cross Red Crescent approach to sustainable development Position paper.
- IFRC (2012). The Road to Resilience: Bridging relief and development for a more sustainable future.
- Interagency Resilience Working Group, PPA Resilience Learning Partnership Group, Bond Disaster Risk Reduction Group, Bond Development and Environment Group. (2012). The Characteristics of Resilience Building: A discussion paper
- James, H. (2012). Social capital, resilience and transformation among vulnerable groups in the Burmese delta after Cyclone Nargis.

- Meier, P. (2012). Does Social Capital Drive Disaster Resilience? http://irevolution.net/2012/12/12/social-capital-disaster-resilience/
- Narayan, D., & Cassidy, M. F. (2001). A dimensional approach to measuring social capital: Development and validation of a social capital inventory. *Current Sociology*, 49(2), 59–102.
- Nguyen T.M.T. & Berry. H. (2013). Social capital and mental health among mothers in Vietnam who have children with disabilities
- John F.Helliwell, J.F. (1996). Economic Growth and Social Capital in Asia. http://www.nber.org/papers/w5470.pdf
- Kawachi, I., Kim, D., Coutts, A., & Subramanian, S. V. (2004). Commentary: Reconciling the three accounts of social capital. *International Journal of Epidemiology, 33.*
- Kongthon, Alisa et al (2014). "The Role of Social Media during a Natural Disaster: A Case Study of the 2011 Thai Flood" *International Journal of Innovation and Technolology Management* **11**, 1440012
- OECD (2012). OECD Insights: Human Capital. What is Social Capital? http://www.oecd.org/insights/37966934.pdf
- Panth, S. (2010). Bonding vs. Bridging. http://blogs.worldbank.org/publicsphere/bonding-and-bridging
- Patrick Bolte, P. and Eucker, D. (2012) Of networks, norms, and trust: The role of social capital in reinforcing community resilience
- Putnam, Robert D. (1995): Bowling Alone: Ameria's declining social capital. Journal Of Democracy 6: 65–78.
- Quisumbing, A. R., S. McNiven, and M. Godquin. (2012). Shocks, Groups, and Networks in Bukidnon, the Philippines. In Collective Action and Property Rights for Poverty Reduction: Insights from Africa and Asia, edited by E. Mwangi, H. Markelova, and R. Meinzen-Dick, 79–109. Philadelphia, PA, US: Penn Press for International Food Policy Research Institute.
- Reiningera, B.M., Rahbarb, M.H., Leec, M.J., Chenc Z.X., Alamd, S.J., Popee, J & Adams, B. (2013). Social capital and disaster preparedness among low income Mexican Americans in a disaster prone area, *Social Science & Medicine 83: 50-60*
- Shih, M. "Positive Stigma: Examining Resilience and Empowerment in Overcoming Stigma," *Annals of the American Academy of Political and Social Science* 591, no. 1: 175–85
- Sophonpanich, Wan (2012). "Flooding in Thailand: Flee, Fight or Float" Forced Migration Review No. 41
- Sujarwoto, S. and Tampubolon, G. (2013). Mother's social capital and child health in Indonesia. *Social Science & Medicine 9: 1-9.*
- Szreter, S., & Woolcock, M. (2004). Health by association? Social capital, social theory, and the political economy of public health. *International Journal of Epidemiology, 33, 1–18.*
- UNDP (2011). Empowering Lives, Building Resilience: Development Stories from Europe and Central Asia, Vol.I, http://www.undp.org/content/dam/undp/library/Cross-
 Practice%20generic%20theme/RBEC Empowering%20Lives%20Building%20Resilience.pdf
- Wall Street Journal, "Migrant Workers Left Behind in Thai Floods", 11 November 2011, available at:
- http://blogs.wsj.com/searealtime/2011/11/11/migrant-workers-left-behind-in-thai-floods/
- Winda, T.R., & Komproea, I.H. (2012). The mechanisms that associate community social capital with post-disaster mental health: A multilevel model, *Social Science & Medicine 75: 1715-1720*
- World Bank (2006). World Development Report: Equity and Development.
- World Bank (2011). What is social capital?
 - http://web.worldbank.org/WBSITE/EXTERNAL/TOPICS/EXTSOCIALDEVELOPMENT/EXTTSOCIALCAPITAL/0,, contentMDK:20185164~menuPK:418217~pagePK:148956~piPK:216618~theSitePK:401015,00.html
- World Health Organization (2014) http://www.who.int/features/2014/social-mobilisation/en/
- Yang, M. J., Yang, M. S., Shih, C. H., & Kawachi, I. (2002). Development and validation of an instrument to measure perceived neighbourhood quality in Taiwan. *Journal of Epidemiology and Community Health*, *56*(7), 492–496.

Annex 3 Mapping of Social Capital

At individual level

At community level

		Bonding	Br	idging
ties to their old communities - whether through family, friends, a sense of belonging or place, or jobs - are more likely to return and exercise voice. (p.163) Negative ties to their old communities - whether through family, friends, a sense of heavily influenced by the behaviours. (p.160) A poor level of social capital finfrequent communication, low		of engaged more than 700 participal heavily influenced by the behavior new behaviours. (p.160) A poor level of social capital for it	ng five trials over seven weeks which ants demonstrated that individuals were our of actors similar to them to take on individuals could potentially manifest in onomic support, feelings of isolation and incovery.	
	Bonding	Bridging	Linking	General
	Bonding capital in the villages is strong and rural communities in the Ayerwaddy delta are reasonably self-sufficient when it comes to low urgency issues. (Egs are highlighted in the paper, p.14)	Sharing of resources among survivors at hurricane shelters, e.g lost medication, aided by another at the shelter	Social capital leads to positive public health outcomes. In disaster settings, disaster preparedness and recovery are better for people and groups who have high levels of trust, community participation, and social networking.	Note dynamics of newcomers - it may affect the social behaviour and in turn affect the social capital.(p.15)
	Large scale disaster, urgent problem in rural Myanmar: urgent problem would be resolved internally by community members and leaders demonstrating strong bonding capital. But a significantly lower percentage of respondents believing authorities and organisation	Strong social capital enables a sense of social cohesion and common purpose within the villages.	Bonding, bridging and linking social capital vital to sustaining community vibrancy and prosperity and form part of an interrelated system of group and individual relationships.	Resilience thinking necessitates a convergence of approaches and sharing of skills and knowledge. Resilience encourages full use of available knowledge (p.5)
	One factor in determining bonding capital: shared religious beliefs (p.15)	Village life in the delta is governed by a range of formal and informal institutions - they play important role in control, decision making and problem solving and are influenced by village elders, religious networks and local customs and traditions.	Core elements of social capital: trust and reciprocity present, the linking social capital enables programs to be informed by local knowledge and needs.	Resilience-building programmes are conducted in partnership with local institutions, civil society organisations and networks, and the private sector, reinforce the vertical and horizontal integration of systems and networks, build on local strengths
Positi ve		Transferring and sharing local knowledge is vital, ensuring all community members are aware of the disaster risks that face them and appropriate measures for mitigating the impacts. Strong social capital through networks and links plays a part	Strong bridging social capital comes into play here, where good links between local formal and informal groups and networks will help in identifying local capacities	Data from the Gujarat and Kobe earthquakes in India and Japan, respectively, further demonstrated the importance of bonding, bridging, and linking social capital in furthering recovery and rehabilitation efforts
		Social capital and higher level of trust can assist following disaster is with the overcoming of barriers to collective action. (p.163)	Physical and social factors differ in urban and rural environments; eg, rural communities tend to have stronger social capital due to their geographical distance from government and decision-making structures necessitating them being more self-sufficient	Social capital comprises two components, community participation and social cohesion (23). A deficit in social capital matters because social capital is widely considered a critical element of public health promotion and a reliable predictor of health,
		Social capital assists post-disaster is through the provision of mutual aid and informal insurance. Informal insurance means that network members provide necessary resources at a time when standard suppliers of those resources. (p.164)	NGOs play an important role in support communities to cope with large scale problems where linking capital with state structures and government authorities are limited.	Social capital can be measured at various group levels (such as at neighbourhood or provincial level) or at the individual level. (p.3)
		Higher levels of social capital can assist individuals in attracting and controlling resources (DeFilippis, 2001), as better-coordinated areas can successfully access the loans, supplies, and other resources that may assist their rebuilding (Dow, 1999). p.4)	Many survivors moved from more self-focused approaches to communitarian approaches, shifting their field of focus from themselves and their families onto the broader neighborhood and society.	
		E.g how social capital help in rebuilding a community: resilient community of Village de l'Est in New Orleans (LaRose, 2006). (p.15)	The higher levels of trust and coordination among well integrated communities provided them with opportunities for risk-taking and entrepreneurial ventures which could, over the long term, secure their livelihoods and increase their income. (p.171)	
Negat ive		Illegal activities such as raiding of relief supplies and looting		

Depression was more common among participants with low levels of pre- and post-hurricane positive social interactions	communities with low human capital suffer from crime and drug abuse and therefore may find it difficult to mobilize their resources into re- building (Heath, 2006). (p.3)	Lack of social capital- 1. could exclude those with weak community links 2. competition btw relief agencies which could inhibit collaboration, causing overlap, creating inefficient use of resources, which could lead to confusion within community	
	A negative operational aspect which can entrench an existing disadvantageous, impoverished situation as Cleaver found in his research on Tanzania (Cleaver 2005). Key resources, withheld by power groups in the community, and exclusionary activities		
	Human capital resources are lower, the net benefit of crime rises (Lederman, Loayza, and Menendez, 2002, p. 516), as Becker (1968) and Ehrlich (1973) underscore in their seminal research. Suffer from crime and drug abuse, difficult to mobilize their resources		

At national level

	Deldele e	Linking	0
	Bridging	Linking	General
		Social capital an advantage in situation of fragile governance. Since Myanmar had never experienced such a disaster previously, disaster response capacity was in disarray at governmental level, and early warning systems were weak or ineffective, leading to	Social capital-presented as an 'investment' in resilience enhancement (Norris et al 2008)
	A similar situation in Sri Lanka, 2004 tsunami, where it was the bridging social capital available in international NGOs which made a significant difference to survivors in a similar context of ethnic conflict and doubtful governance.	Social capital can be a substitute for a lack of governmental intervention in disaster planning, early warning and recovery. Y Care International works through YMCAs and other local partners in country which themselves are often part of networks at community	Resilience-building requires us to take a systems approach, thinking holistically about governance, livelihoods, hazards and stresses and future uncertainty, working from the local upwards to national, regional and international levels (p.4)
Positive			
		Governments able to tap into the local knowledge and mobilization potential of well-connected neighbourhoods could use social capital as a "force multiplier" and extend the scope of their programs. (p.174)	Research has uncovered five main factors and resources that may determine the pace of recovery after a disaster: damage, population density, human capital, economic capital, and social capital.(p.2)
			Given that social capital does not manifest itself in the same form across time and society, measurements of social capital must be sensitive to the historical period and cultural environment under investigation (Krishna, 2007, pp. 944–5). (p.7)
			The second measure—political demonstrations—also captures the ability of local residents to mobilize collectively. (p.7)

Acknowledgement: Mapping done by Audrey Chan

Annex 4 People Met

Red Cross staff from headquarters - Relief Community and Health Bureau, Chachengsao Province

Name	Role in TRCS	
Miss Pavinee Yuprasert	Head of Relief Division	
Mrs Wallapa Suksirimuch	Assistant Head of Nurse	
Mrs Sunisthida Phetduang	Head of Disaster Preparedness	
Miss Sudakan Suknoun	Nurse/Relief	
Miss Kamonporn Sompech	Nurse/Relief	
Miss Pitchayada Watchawanku	Nurse/Relief	

Red Cross staff from Health Station 6, Aranyaprathet sub-district (Sa Kaeo province)

Name	Role in TRCS
Mrs Benjamas Nontaphodej	Nurse/Health station
Mrs Pensiri Weatchasart	Nurse/Health station
Miss Watthwadee Wangprapa	Nurse/Health station
Miss Patamaporn Prajudtane	Nurse/Health station
Mrs Aoy Boonma	Nurse/Health station
Miss Chollada Ampansangawang	Nurse/Health station
Mrs Pranee Intarasena	Volunteer/Chapter
Miss Sarintip Jansri	Volunteer/Chapter

Red Cross staff from Health station 7 sub-district (Ubon Ratchathani province)

Name	Role in TRCS
Mrs Thanyathorn Wittayakao	Head of health station 7
Mrs Prissana Thanaborikhon	Nurse
Mrs Kulthida Phiewpan	Nurse
Mrs Chananan Suwanee	Nurse
Mrs Chadaporn Suriyasri	Nurse
Mrs Benjaporn Jitharn	Nurse
Ms Yupin Thongku	Nurse
Mr Jetsada Khawkhan	Volunteer
Ms Mattawan Saimanee	Volunteer
Ms Kasinee Lakthong	Volunteer
Ms Jureerat Saisud	Volunteer
Ms Aksaraporn Wanyai	Volunteer
Ms Kanyapat Tongon	Volunteer
Ms Saowaluk Nongsang	Volunteer

Annex 5 Questionnaire

HOUSEHOLD SURVEY QUESTIONNAIRE

NUMBER:	

STUDY ON THE ROLE OF SOCIAL CAPITAL IN REINFORCING COMMUNITY RESILIENCE

Date:	/ 08 / 2012
Enumerator:	
District:	
Community	

Note: Questions marked with a ★ allow for multiple answers

BACKGROUND...

3) Depends on the location

Probably not
 No, certainly not

0.1 Add question in local language What is the gender of the respondent? (lea	
1) Female	2) Male \square
0.2	
How old are you?	
1) 18 -25	
2) 26 - 40	
3) 41 – 55	E
4) 56 or older	

PART A | SENSE OF COMMUNITY. A.1 Have you been living in this ward/village all your life? 1) Yes (→ go to A.3) □ A.2 How long have you been living in this ward/village? Number of years: □ A.3 Would you leave this ward/village for a better job elsewhere? 1) Yes, for sure □ 2) Probably

A.4 Suppose your ward/village were to implement overall welfare and conditions of the ward/villa- benefits to your household. How likely is it that	ge but that would not bring direct
1) Very likely	´
2) Likely	
3) Unlikely	
4) Very unlikely	

A.5 To what extent do people in this ward/village contribute towards making ward/village a better place to live?	g the
To a very great amount	
2) To a great amount	9

2) To a great amount	
3) To a small amount	
4) To a very small amount/not at all	
5) I don't know	

A.6

As a matter of fact, differences often exist between people living in the same ward/village, for example based on wealth, education or social status. To what extent do differences such as the following tend to divide people in this ward/village? [Please answer each point with one of the three options]	1. Not at all	2. Somewhat	3. Very much
A.8.1 Differences in education			
A.6.2 Differences in wealth			
A.6.3 Differences in landholdings			
A.6.4 Differences in social status	20	10.00	1
A.6.5 Differences in political views			
A.6.6 Differences in religious beliefs	-		
A.6.7 Differences in ethnic backgrounds			
A.6.8 Other differences (specify):	10		

A.7			
And to what extent do inequalities such as the following exist in this ward/village? [Please answer each point with one of the three options]	1. Notat all	2. Somewhat	3. Very much
A.7.1 Inequalities between women and men			
A.7.2 Inequalities between older and younger people			
A.7.3 Inequalities between long-time residents and new Settlers			

A.7.2 Inequalities between older and younger people A.7.3 Inequalities between long-time residents and new	
Settlers	
A.8 In your opinion, is this ward/village characterized by rather harmonion disharmonious relations amongst its members? 1) Rather harmonious	us or
2) Rather disharmonious	
A.9 In case there are disagreements, do these ever lead to physical viole 1) Yes, frequently	nce?
2) Yes, sometimes	
0) 11	
3) No, never	arceo.
A.10 Are there any public services that you have ever been denied from u. 1) Yes (→ continue with next question)	sing?
A.10 Are there any public services that you have ever been denied from u.	sing?
A.10 Are there any public services that you have ever been denied from u. 1) Yes (→ continue with next question) 2) No (→ go to A.14) ★ A.11 Which services are you occasionally denied from using? 1) Education	sing?
A.10 Are there any public services that you have ever been denied from u. 1) Yes (→ continue with next question) 2) No (→ go to A.14) ★ A.11 Which services are you occasionally denied from using? 1) Education 2) Health services	sing?
A.10 Are there any public services that you have ever been denied from usually Yes (→ continue with next question) 2) No (→ go to A.14) ★ A.11 Which services are you occasionally denied from using? 1) Education 2) Health services 3) Jobs	sing?
A.10 Are there any public services that you have ever been denied from use 1) Yes (→ continue with next question) 2) No (→ go to A.14) ★ A.11 Which services are you occasionally denied from using? 1) Education 2) Health services 3) Jobs 4) Credit	sing?
A.10 Are there any public services that you have ever been denied from u. 1) Yes (→ continue with next question) 2) No (→ go to A.14) ★ A.11 Which services are you occasionally denied from using? 1) Education 2) Health services 3) Jobs 4) Credit 5) Transportation	sing?
A.10 Are there any public services that you have ever been denied from us. 1) Yes (→ continue with next question) 2) No (→ go to A.14) ★ A.11 Which services are you occasionally denied from using? 1) Education 2) Health services 3) Jobs 1) Continue	sing?

A.12 Which type of service that you have been denied has the biggest impact on you? List code number from A.11 here: [] (e.g. "1" for education)

★ A.13
Referring to this particular service denial, what do you think are the reasons for

this denial of service?	
1) Income level	
2) Occupation	
3) Social status (class, caste)	
4) Age	
5) Gender	
6) Race/ethnicity	
7) Language	
8) Religious beliefs	
9) Political views/affiliation	
10) Level of education	

A.14

Now I would like to ask you about your circle of friends. To what extent do you agree with the following statements? [Please answer each point with one of the four options]	1. Strongly agree	2. Agree	3. Disagree	4. Strongly disagree
A.14.1 I have many close and good friends.				
A 14.2 Most of my friends live in this ward/village.				
A.14.3 I often discuss personal issues with my friends.				
A.14.4 I often discuss ward/village issues with my friends				
A.14.5 I meet most of my close friends at least once a week.				
A.14.6 I would support my friends if they needed help.				
A.14.7 I engage in the wider ward/village affairs mostly together with my close friends				

PART B | TRUST......

B.1

B.1	_	-		-
To what extent do you agree with the following statements? [Please answer each point with one of the four options]	1. Strongly agree	2 Agree	3. Disagnee	4.Strongly disagree
B.1.1. Most people in this ward/village are basically honest and can be trusted.				
B.1.2 People are always interested only in their own welfare.				
B.1.3 In this ward/village, one has to be alert or someone is likely to take advantage of you.				
B.1.4 If I have a problem, there is always someone there to help me.				
B.1.5 I do not pay attention to the opinion of others in the ward/village.				
B.1.6 If I lost a valuable item and someone from this ward/village would see it, he/she would probably return it to me				

B.2

If you approach one of the following public authorities/providers with a concern, how likely would it be that your concern would be dealt with timely? [Please answer each point with one of the four options]	1. Very likely	2. Likely	3. Unilkely	4.Very unlikely
B.2.1 Local government				
B.2.2 Health services				10 3
B.2.3 Police				
B.2.4 Court		1		
B.2.5 School				
B.2.6 Public transport organisation				

PART C | COMMUNITY NETWORKS...

C.1
Are you a member of any groups, organizations, or associations?

1) Yes No (→ go to E.1)

C.2
Please list up to three groups that you are a member of, starting with the one that

Name of group	
	Name of group

C.3

How would you describe your involvement in these groups? [Please give one answer only per group]	Group 1	Group 2	Group 3
1. I am not very active		1	
2. I am somewhat active			
3. I am very active			
4. I am a leader or board member		4	

C.4

Now I would like to ask you some questions about the members of these groups:	Group 1		Gro	up 2	Gro	up 3
	1.Yes	2.No	1.Yes	2.No	1.Yes	2.No
C.4.1 Are members mostly of the same religion?						
C.4.2 Are members mostly of the same gender?						
C.4.3 Do members mostly have the same political viewpoint?						
C.4.4 Do members mostly have the same social status?						-10
C.4.5 Do members mostly have the same level of education?						

C.5

How do these groups usually make decisions? (Enter the appropriate code for each group)	Group 1	Group 2	Group 3
Codes: 1 The leader/board decides and informs the other group members 2 The leader/board asks other group members what they think and then decides 3 The group members hold a discussion and then decide together 4 Other (specify):			

C.6

To what extent are these groups effective in advancing the interests of all of their members?	Group 1	Group 2	Group 3
Codes: 1 To a very high extent 2 To a rather high extent 3 To a rather low extent 4 To a very low extent 5 I don't know			

C.7

How likely is it that these groups would provide you support in case your household suffered an emergency or crisis, such as an accident of sickness?	Group 1	Group 2	Group 3
Codes: 1 Very likely 2 Rather likely 3 Rather unlikely 4 Very unlikely 5 I don't know			

C.8

How often do these groups collaborate with other groups or organizations?	Group 1	Group 2	Group 3
Codes: 1 Continuously 2 Rather frequently 3 Rather infrequently 4 Never			

PART E | COLLECTIVE ACTION.... Who of the following provided support to your household? Lets us come back to talk about the wider ward/village again. How often do ward/village members get together to jointly request government officials or [Please answer each point with one of the three options) political leaders with demands for action? 1) Very often 2) Often F.2.1 Relatives living in this ward/village 3) Rarely F.2.2 Relatives living somewhere else Never (→ go to E.3) F.2.3 Neighbours/friends 5) I don't know (→ go to E.3) F.2.4 Friends F.2.5 Community networks (or its members) that I belong to F.2.6 Community networks (or its members) that To what extent do such requests lead to the expected results? I do not belong to 1) Usually, the issues are fully addressed F.2.7 Others (specify): 2) Usually, the issues are partially addressed 3) Usually, the issues are not addressed 4) I don't know To what extent has the overall support received been sufficient for your household to overcome the crisis? 1) To a very major extent Overall, how would you rate the engagement of people in this ward/village in 2) To a major extent ward/village affairs? 3) To a minor extent 1) Very high 4) To a very minor extent/not at all 2) High 3) Low 4) Very low After [the biggest disaster in the past five years, 5) I don't know 1, to what extent did the following groups or organizations provide support? If you act on your own, how would you rate your level of influence in making this ward/village a better place to live? [Please answer each point with one of the four options? 1) I have no influence 2) I have some influence F.4.1 Government organizations 3) I have lots of influence F.4.2 Companies, incl. insurance, banks F.4.3 Red Cross 4) I don't know F.4.4 Non-governmental organizations E.5 If you act together with others, how would you rate your level of influence in making this ward/village ward a better place to live? F.5 1) I have no influence To what extent do you agree with the 2) I have some influence following statements? 3) I have lots of influence [Please answer each point with one of 4) I don't know the four options) **★ E.6** If there is a pile of rubbish for a long time, say a few months or more, which F.5.1 The overall post-disaster support people in this ward/village would get together to take some action about it? helped this ward/village to recover 1) Nobody would get together quickly. F.5.2 The overall support only helped the 2) Local government 3) Ward/village network most disaster-affected households. 4) Parents of school children F.5.3 The recovery process left many households without support. 5) The entire ward/village F.5.4 The selection of households that 6) I don't know received support was clear and fair. F.5.5 The recovery process strengthened the way the ward/village organizes itself. F.5.6 If the same disaster happens again, this ward/village will suffer more losses and damages F.5.7 If the same disaster happens again, this community will suffer less losses and damages F.5.8 The recovery process has had some negative effects on this ward/village PART F | SUPPORT..... (if respondent agrees/strongly agrees, continue with F.6) Has your household experienced a crisis in which you required the support of others? F.6 What were these negative effects: 1) Yes

2) No (→ go to F.4)

Annex 6 Case Study on Urban Community – Sa Kaeo

Characteristics of participants

The workshop participants were divided into three groups – (i) female age 50 and above; (ii) male age 50 and above; and (ii) both male and female age 50 and less. It was found that two-third of the participants were above age 50 with equal number of participants. None of them live near the river, people who were mentioned to be the most affected during flood in this community. There were about 26 participants in this workshop.

Exercise 1.1

The workshop started with the 3 groups having separate discussion focusing on three different areas -


- (i) Community structure/networks;
 - Who is in your community?
 - Who is outside your community?
 - How are they connected to each other?
- (ii) History of community disasters;
 - What impact have different disasters and problems had on your community?
 - What has happened before, after and during to support you?
- (iii) Shocks and stresses faced.
 - What disasters and problems does your community face?
 - What is the impact of these different shocks and stresses?

Each group was led by 2-3 facilitators who drew out the main discussion points on flipchart. This session took about 20-25 minutes. After which, the groups were rotated between the different drawings for 5 minutes each to comment and add more points in the drawing. The groups unanimously agreed that flood was the main stressor for the community.



Inside the community	Outside the community
Head of village	Field army (Rangers)
Women's group	Chapters
Rice bank	Provincial disaster prevention and mitigation
Health promotion center	Community development district
School	Farmers bank
Village health volunteers	Agriculture cooperatives
Temple	Village savings groups
Civil defence volunteers	District livestock
Conservation groups (cattles)	District fisheries
Microfinance group	Assistant district officer
School director	District agriculture
Community welfare groups	District officers
	Rescue team

Exercise 1.2

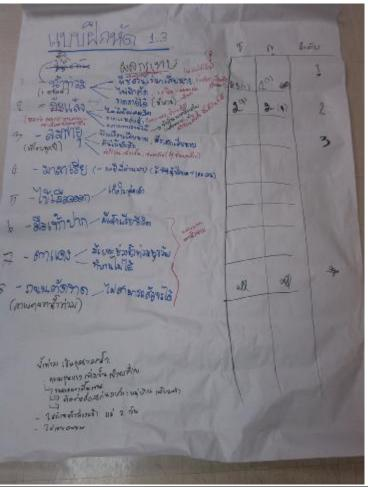


Year	Key events
2009	Windstorm affected some areas. Head of sub-district and district administration provided relief as well as procure
	and distribute equipment to repair houses
2010	Flooding - both residence and farm area. Head of sub-district administration took photo of flooding area and
	report to district for assistance. District administrations brought agriculture officer to the area and provide
	knowledge to village members. Also provided money and basic items. Member in village helped each other.
2011	Flooding - the village became an island as the roads leading o the community were all flooded. Head of sub-
	district administration made an assessment and distributed relief items District administration supported the relief
	process
2012	Flooding – the village became an island as the roads leading o the community were all flooded. Sub-district and
	district administrations distributed relief items. Chaipattana Foundation supported relief process.
2013	Flooding – worst flooding in 10 years. Happened twice in the year and the village was affected for a total of 7
	days. Soldiers came to support in terms of transportation and logistics. Sub-district and district administrations,

as well as Chaipattana Foundation and Thai Red Cross provided relief jointly.

NB: Distribution of relief items does not reach everyone. There was also no organization that provides early warning or teaches them about disaster preparedness.

Exercise 1.3




Shock/Stress	Impact	Ranking		
Flood	Paddy fields and other crops like rice, sugar cane and corn are damaged	1		
	Some livestock like fishes and chickens die			
	Lack of income			
	Stress			
	Students are not going to school			
	Lack of transport			
	House damage			
	River bank damage			
Drought	Lack of income and produce	2		
	Shortage of water > increased market price			
	Relocation			
Strong winds	Damage to property and crops	3		
	Increased market price for items to repair house			

Exercise 2

The groups were then brought together to discuss about their activities for preparing, preventing and coping with flood. The main questions were concerning:

- (i) Who/What helps your community prepare for or prevent a disaster before it happens?
- (ii) Who/What helps your community cope while they are being affected by a disaster?
- (iii) Who/What helps you community recover from a disaster after it has happened?
- (iv) Who/Which of these are inside the community and which are outside?

This exercise took about 20 minutes.

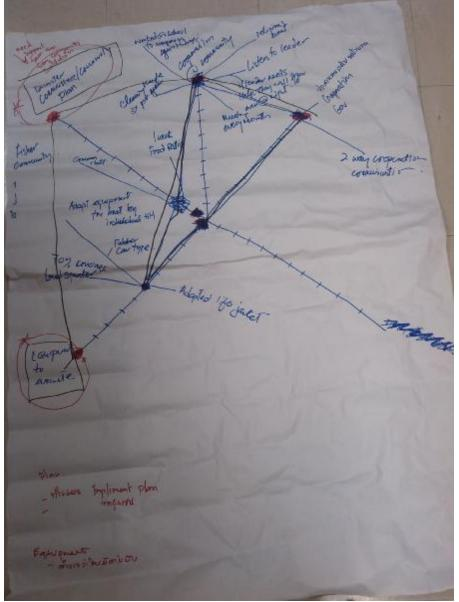


	Prepare or prevent	Cope	Recover
Outside community	District office informs flood situation and update information to the chain of subdistrict organization (SAO) and village head Coordination from other village to inform each other about impending flood	 Request assistance from District office Rescue team assist in transferring injured people to hospital Amy comes move stuff to higher place SAO provide equipment like boar, suchas and others 	 Department of livestock inject vaccination to livestock Department of fisheries give new fishes Department of agriculture give new seeds Request assistance from Thai Red Cross
Inside community	 Using folk wisdom to check weather, e.g. muddy river water indicates impending flood Moving stuff to higher ground 	 Individual help from families Collective help for families who live near the river Village head to people informed of situation 	 Fixing damaged houses Health promotion hospital to provide check-ups

- Individual preparedness by family
- Currently no community disaster plan
- Village head will announce impending flood
- Use candles when no electricity
- Prepare food for 5-7 days

Exercise 3

Through discussion during the Exercise 2, the participants were asked to identify the top 5 most important 'things' or 'network' for their community. This took about 15-20 minutes



	Where are they now?
Disaster community plan	2
Cooperation within community	10
Cooperation with government	10
Equipment to evacuate	5

Annex 7 Case Study on Rural Community – Chachoengsao

Characteristics of participants

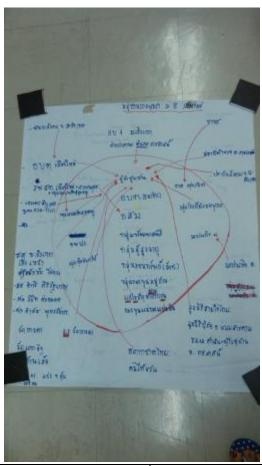
The workshop participants were divided into three groups – (i) female age 50 and above; (ii) male age 50 and above; and (ii) both male and female age 50 and less. It was found that many of the participants were community committee members. Being the smallest community among the three visited in this study, it was clear that they were closely knitted. All of them live next to the river. There were about 32 participants in this workshop.

Exercise 1.1

The workshop started with the 3 groups having separate discussion focusing on three different areas -

- (i) Community structure/networks;
 - Who is in your community?
 - Who is outside your community?
 - How are they connected to each other?
- (ii) History of community disasters;
 - What impact have different disasters and problems had on your community?
 - What has happened before, after and during to support you?
- (iii) Shocks and stresses faced.
 - What disasters and problems does your community face?
 - What is the impact of these different shocks and stresses?

Each group was led by 2-3 facilitators who drew out the main discussion points on flipchart. This took about 20-25 minutes. After which, the groups were rotated between the different drawings for 5 minutes each to comment and add more points in the drawing. The groups unanimously agreed that flood was the main stressor for the community.



Inside the community	Outside the community
Head of village	Police station
Village health volunteers	Social security
Women's group development	Health promotion center
Elderly group	School
Saving bank group	Temple
Village fund	Thai Red Cross
Mother of land fund	District agriculture
Solving poverty problem group	Royal representative
Rice group	Rescue foundation
Farmer group	Taiwan foundation
Bank of agriculture	Club head of village
Funeral fund	Sub-district administrative organization (SAO)
Rescue team	Social development
Fertilizer group	Administrative district department
	Saigaithai foundation
	Funeral foundation
	Provincial administration

Exercise 1.2



Year	Key events
2009	
2010	Drought – loss of income and crops. Bank of agriculture and agricultural co-operatives came to help.
2011	Flooding – loss of crops (rice and mango) and property. Sub-district administration (SAO), provincial
	administrative organization (PAO) and Thai Red Cross provided relief kits. Community Committee
	conducted an assessment and provided relief items and financial assistance.
2012	Flooding – same as 2011 but not as severe. Water level is higher but impact on the community is less.
	Similarly, SAO, PAO and Thai Red Cross provided relief kits. Community Committee conducted an
	assessment and provided relief items and financial assistance.
2013	Flooding again as well as storm which damaged their rook. SAO, PAO, Thai Red Cross and Community
	Centres provided relief like previous years. Mother of Land fund also provided funding to repair roofs.

NB: Anticipated relief – boat if flooding, water consumption, repair of damaged roads as well as sanitation.

Exercise 1.3




Shock/Stress	Impact	Ranking
Flood	Shortage of drinking water	1
	Reduced income	
	Property damage, also fish farm, garden, field, transportation and road	
	Loss of crops	
	Stress > rumour about crocodile	
	Foot disease	
	Bad water management	
Storm	Increase expenses	2
	Loss of crops	

Exercise 2

The groups were then brought together to discuss about their activities for preparing, preventing and coping with flood. The main questions were concerning:

- (i) Who/What helps your community prepare for or prevent a disaster before it happens?
- (ii) Who/What helps your community cope while they are being affected by a disaster?
- (iii) Who/What helps you community recover from a disaster after it has happened?
- (iv) Who/Which of these are inside the community and which are outside?

This exercise took about 20 minutes.

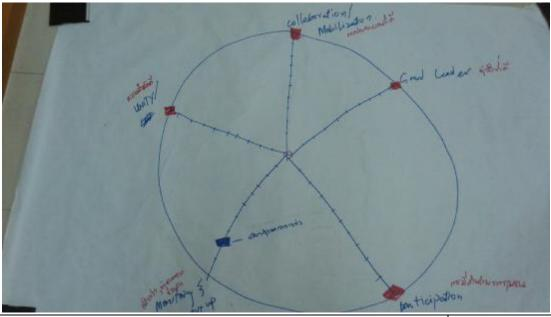


	Prepare or prevent	Cope	Recover
Inside community	Follow up flood information from TV, radio and through government channel Move stuff to higher level Preparing food, medication, both and all equipment for transportation during flood Prepare safety place which is known by everyone from community Coordination with government	fishing Move stuff to higher place Evacuate to safe place (for those who live in low area, estimate 10 houses) Follow up flood and weather information	and other disease Improve environment in the

		(garbage)	
Outside community	Meeting with local government Health ministry preparing for medication Drainage canal	 Relief kit distribution from Red cross, member of parliament, provincial administration organization, social security office, rescue foundation Rescue foundation gave 2 boats to be used during flood. District department provided information 	Fisheries department provided fish speciesSAO supported for road

Exercise 3

Through discussion during the Exercise 2, the participants were asked to identify the top 5 most important 'things' or 'network' for their community. This took about 15-20 minutes



	Where are they now?
Unity	10
Collaboration/Mobilization	10
Good leader	10
Participation	10
Monitoring and evaluation	8

Annex 8 Case study on CBDRR Community – Ubon Ratchathani

Characteristics of participants

The TRCS branch staff caution the study team about the power structure in the community. As such, based on their recommendations, the workshop participants were divided into three groups – (i) males, above the age of 50; (ii) females, below the age of 50; and (iii) community leaders. There were about 31 participants in this workshop.

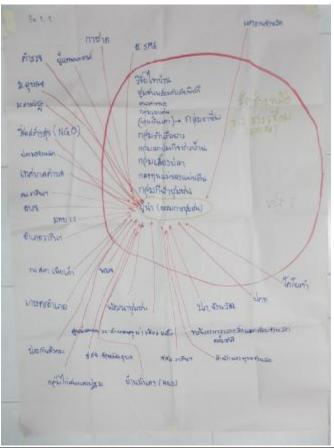
Exercise 1.1

The workshop commenced with the 3 groups engaging in individual discussions on the following three topics:-

- (i) Community structure/networks;
 - Who is considered to be part of your community?
 - Who is considered to be outside of your community?
 - How are they connected to each other?
- (ii) History of community disasters;
 - What impact have different disasters and problems had on your community?
 - What has happened before, after and during to support you?
- (iii) Shocks and stresses faced.
 - What disasters and problems does your community face?
 - What is the impact of these different shocks and stresses?

Each group discussion was moderated by 2-3 facilitators who extracted the main discussion points onto a flipchart. The exercise took about 20-25 minutes.

The groups, then, were given five minutes to observe the flipcharts of the other two groups and to comment and add more points. Initially, all the groups identified floods as the main stressor for the community; following discussions, however, removal of sand from the river banks and drug use were also added to the list of stressors.



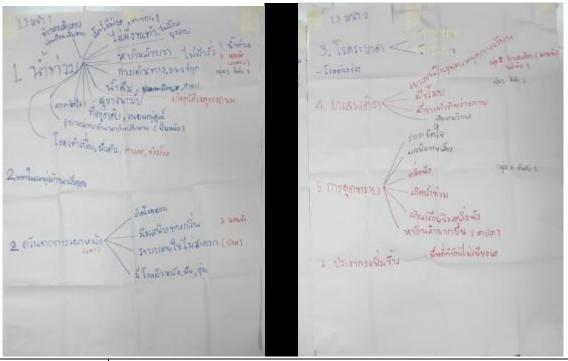
Inside the community	Outside the community
Head of village	Police
Youth group	Ubon university
Fishery group	Patjaphat University
Reserves group	Warinchamrap hospital
CBAT	SME bank
Waste bank	Kamnamsap Municipality
Long tail boat group (conservation)	Fishery of Ubon province
Funeral group	Thai Red Cross
Mother of land fund	Social development
Sports community club	Provincial administration
Chang temple	Royal representative
Potter (occupation) group	Provincial disaster prevention and mitigation
Sangsook media	PTT
Welder occupation school	Takonglek primary school
	Buddhist of Ubon province
	District agriculture
	Social security
	Primary care unit people
	Human development
	Baan Mun Kong (Sustainable group)
	Ubon Public health province
	Warinhamrap public health

Exercise 1.2

1	त्रंध	ลาวเสียนเย	ANTERIO STITUTE
-2556	- 101/1021-10-00-00-00-00-00-00-00-00-00-00-00-00	- Listed / Maris 2 6	- Management of the state of th
2955	- Erriped (Senders) of University of the Arts draw of Lappa	Matheman (930-12)	Thore -> missal district format format and somewhat with -> More district of the somewhat when somewhat the s
2554 marja	- Kranswamin 2 ton < 2 minus - Minus	- ชัน 2 ของมักน (ของสมับกน) - มักมชั้นเชียง จะหร่องกับ - เกมม เชิน เทเบี ไปกับหวั	A Maria A Maria Maria Sancos + Maria Maria +
151 151	- That a	Notin 1. m	time = 2 2 . They notice to / Stavas Missacras Se

Year	Key events
2009	
2010	
2011	
2012	
2013	Flooding – not working/ insufficient income. Homes destroyed. Travel obstruction. Entire village flooded. Some people move out of village. Local government provided food and help to relocate people as well as recovery process. Thai Red Cross provided knowledge while the university conducted research on impact of flood. Storm – illegal borrowing, roads and homes destroyed by storm.

Exercise 1.3




Shock/Stress	Impact	Ranking		
Flood	Poisonous animals	1		
	Employment			
	Damaged houses			
	Shortage of water and food			
	Mental stress			
	Hygiene issues			
	Inconvenience (transportation)/Damaged roads			
	Mosquitoes			
	Leakage of electricity			
	Foot disease, skin rashes, conjunctivitis, diarrheal			
	Loss of live support equipment			
Smoke from the	Asthma/ Respiratory disease	2		
charcoal	Pollution			
	Skin rashes			
Drugs	Youth in the community stopped studying at early age	3		
	Thief			
	Abuse			
	Disturbance at night			
Remove sand	Erosion of the river bank	4		
from river	Flooding			
	House on the river bank is destroyed			
	Difficult for fishermen			
Increased	Not enough land for farming work	5		
population				

Exercise 2

Each group was asked to individually discuss their activities for preparing, preventing and coping with the three stressors identified – flood; removal of sand from riverbank; and usage of drugs. The main questions to consider were:

- (i) Who/What helps your community prepare for or prevent a disaster before it happens?
- (ii) Who/What helps your community cope during a disaster?
- (iii) Who/What helps you community recover from a disaster after it has happened?
- (iv) Who/Which of these are inside the community and which are outside?

This exercise took about 20 minutes.



FLOOD	Prepare or prevent	Cope	Recover
Inside community	 Prepare important documents Mobilize community committee from each sector Prepare food Inform community about flood information Move stuff to higher grounds Vulnerability name list Monitor water level in the river Check speakers, phone, loud speaker, boat Coordination for temporary shelter Temporary shelter for each house to move their stuff 	 Evacuate to temporary shelter Move stuff to higher ground Report flood situation to community by broadcasting 	Verify damages Inform house damage to municipal Repair house Health volunteer survey for disease and distribute medication Repair boat (volunteers)

	Municipal provide T	RC health station to •	University repair temple
Outside	material to build di	stribute family kits	damage
community	temporary shelter • D	stribute relief kits •	Survey from Municipal
	Health promotion D	octor from public hospital •	Distribute municipal funds to
	hospital prepare co	me for check up	those whose house were
	medication • M	unicipal help for remote	affected
	Thai Red Cross call for el	ectric transformer •	Health promotion hospital
	update on requirements • U	niversity in Ubon organize	provide health check up
	Army come to check re	creational activities •	Geetum foundation distribute
	situation • M	unicipal support to mobilize	relief kit
	Civil defense volunteers st	aff to check water level	
	help to check water level		

REMOVE	
SAND FROM	
RIVER BANK	
	Community meeting to find solution
Inside	Community sharing between operators, and residents
community	• Community prevent the removing sand boat to work near the embankment in the community
	Planting in the embankment area
	• Check erosion of embankment once a year by community committee (warning committee)
	Reduce tree cut in the embankment areas
	• Purposely build the embankment dam to government by community through municipal "Kamnamsab"
Outside	Campaign to stop sand removal from river
community	

DRUGS					
	Look out for each other in the community				
Inside	Lock the grills of the houses				
community	Promote sports in the community				
	Provide support to targeted population				
	Promote community relations and create awareness				
	Family is the primary institute in educating the youth				
	Police enforcement				
Outside • Strict laws					
community • No bailing					
	Agencies should come to understand the issues around drugs				

Causes:

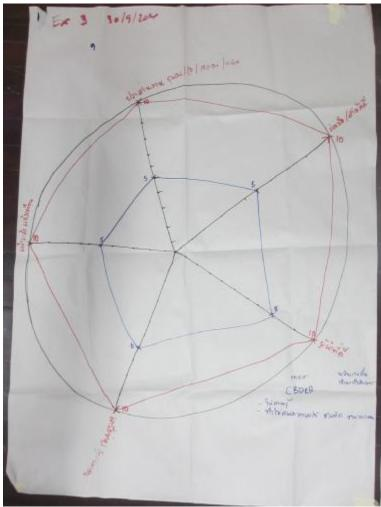
- People in the community lack awareness
- Increase in drug supply
- State is not serious
- Seller has influence
- Addicts do not cooperate with community

Exercise 3

At the request of the TRCS branch staff, exercise 3 for this community was also slightly different from the other 2 communities. Instead of getting the participants to identify the top 5 most important 'things' or 'network' for their

community in the group, the facilitators invited them to list down the top 5 most important 'things' or 'network' individually on a piece of paper which was handed out. The aggregated scores were then calculated to shortlist the top 5 most commonly mentioned 'things' or 'networks. After which, the participants were asked again to rank these 'things' or 'network' on a scale of 1 to 10 before and after CBDRR.

This took about 30-40 minutes



	Where were they before	Where were they after
	CBDRR?	CBDRR?
Better coordination	5	10
Collaboration/Unity of villagers	5	10
Good leader	8	10
Strong network	6	10
Surveillance system/early warning	5	10

Annex 9 How Social Capital Indices were calculated

The survey conducted for this study revealed a much more comprehensive picture of social capital than could be presented in the main part of this report. The core report thus provides only selected and particularly poignant findings necessary to answer the study's questions. This annex aims to describe how indices were constructed.

Component	Indicator	Questionnaire	Sa Kaeo	Chachoengsao	Ubon Ratchathani
Sense of	Sense of Attachment to place		0.81	0.91	0.94
community	Social equality	A.6 – A.7	0.69	0.67	0.74
	Social harmony	A.8 – A.9	1.00	0.99	0.92
	Social embeddedness	A.14	0.81	0.75	0.79
Trust	Social trust	B.1	0.71	0.63	0.67
	Trust in institutions	B.2, E.2	0.60	0.63	0.70
Community	Membership density	C.1- C.2	0.85	1.0	0.71
networks	Membership diversity	C.4	0.77	0.63	0.81
Members' participation		C.3	0.65	0.44	0.52
	Network effectiveness	C.5 – C.6	0.77	0.70	0.64
	Inter-organizational ties	C.8	0.67	0.85	0.69
	Civic engagement	A.4 – A.5; E.1;E.3	0.73	0.82	0.75
Support	Mutual support	A14.6, C.7, F.1 – F.3	0.71	0.79	0.69
	External support	F.4 – F.6	0.63	0.63	0.68

- Step 1: Responses were scored between +4 (strongly agree) to +1 (strongly disagree) = A
- Step 2: Percentages of respondents who selected a particular answer will be multiplied by respective scores to lead to an interpreted result = B
- Step 3: Multiple the scores with the percentage of respondents giving that response = C
- Step 4 Sum of all C values of a particular question to produce an overall result for this question = D
- Step 5: Average of all values to produce indicator score, for example "Attachment to place" = E
- Step 6: Average of all values was taken to produce the **index score**, for example "Sense of community"...

It is worth noting that the applied methodology does not use any weighting (due to the absence of a sound basis for such weightings) - the calculation thus inherently assumes that all aspects raised by the questions are equally important. Nonetheless, the index provides the opportunity to compare different aspects of social capital between communities.

EXAMPLE 1

	QUESTION 1	A (Assigned scores)	B (% giving this answer)	C (A*B)	D (Sum of all C values for each Q)	E (Average of all D values)
	Strongly agree	4	0.25	1.00		
	Agree	3	0.75	2.25		
	Disagree	2	0.10	0.2	3.55	
	Strong disagree	1	0.10	0.1		3.2
	I don't know/NR/NA	0	0.05	0		
	QUESTION 2					
OR	Strongly agree	4	0.10	0.40		
AT	Agree	3	0.70	2.10		
INDICATOR	Disagree	2	0.15	0.30	2.85	
Z	Strong disagree	1	0.05	0.05		
×	I don't know/NR/NA	0	0.10	0		

EXAMPLE 2

	QUESTION 1	A (Assigned scores)	B (% giving this answer)	C (A*B)	D (Sum of all C values for each Q)	E (Average of all D values)
	Not at all	3	0.25	0.75	2.35	
	Somewhat	2	0.75	1.5		
X INDICATOR	Very much	1	0.10	0.1		
	I don't know/NR/NA	0	0.05	0		2.13
	QUESTION 2					
	Not at all	3	0.10	0.30	1.95	
	Somewhat	2	0.70	1.40		
	Very much	1	0.15	0.15		
	I don't know/NR/NA	0	0.10	0		

EXAMPLE 3

EAAIII EE V										
	QUESTION 1	A (Assigned scores)	B (% giving this answer)	C (A*B)	D (Sum of all C values for each Q)	E (Average of all D values)				
INDICATOR	Yes	2	0.25	0.50						
	No	1	0.75	0.75						
	I don't know/NR/NA	0	0.05	0	1.25					
	QUESTION 2					1.07				
	Yes	2	0.10	0.20						
	No	1	0.70	0.70						
×	I don't know/NR/NA	0	0.10	0	0.90					