Name:

Building Resilience with Hunter and Eve Staying Safe Suggested FOR: Grades 3-5



Steps in a Disaster! 1. Stay calm!

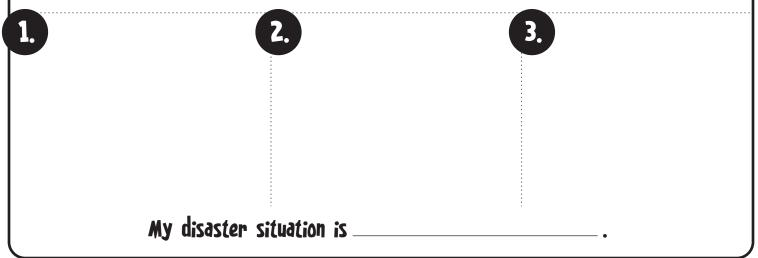
2. Find the **safest place** you can and move there quickly!

3. Find **people** to be safe with -until help arrives!



Comic Strip

Using the THREE steps in a disaster that you learned from the video, create your own comic strip with three scenes (one scene from each of the disaster steps). Your comic strip should teach others exactly what to do in any disaster situation! Use Hunter or Eve OR use your own characters! THINK: What is your disaster situation going to be in your comic strip?



UNSCRAMBLE the important words that were used in the video!

ntihk _____ eara _____ cosuf_____ teohrs_____ stfaye_____ rebtah_____ erlta_____

veom_____ mcla_____ dnif ______ epde _____ gecymenre



Disaster and Community Crisis Center - University of Missouri - dcc.missouri.edu

Phone a Friend

What conversation would you

teaching him or her what you


have on the phone with a friend

Your friend's name: _

learned from this video?

Write your conversation here:

Heip Hunter calmly and quickly move to a safe location where he can find others to be safe with while they wait for help to arrive!




sides of the activity page. answer here.

STEPS

Find the "Stay Safe!" Key words

that were used throughout the video in the word search.



For more information, visit: ddc.missouri.edu

Disaster and Community Crisis Center – University of Missouri – dcc.missouri.edu

EMERGENCY CALM 2 FOCUS ALERT G Η 0 DEEP 0 G 0 BREATH T SAFE SAFETY MOVE AREA Z Т PEOPLE GROUP V U E R G OTHERS G HELP QUICKLY THINK Ε 0 A LOOK FIND 0 2 R G Т R Т **CLEAR**